Homepage: https://jead.um.ac.ir





Full Research Paper Vol. 36, No. 4, Winter 2023, p. 393-411



Recognizing and Prioritizing Smart Solutions in the Poultry Industry based on Sustainability Criteria

A. Khadiver^[]^{1*}, F. Mojibian^[]², Z. Torkashvand^[]³

How to cite this article: Khadivar, A., Mojibian, F., & Torkashvand, Z. (2023). Recognizing and Prioritizing Smart Solutions in the Poultry Industry based on Sustainability Criteria. <i>Journal of Agricultural Economics & Development 36</i> (4): 393-
411. DOI: 10.22067/jead.2022.76267.1130

Abstract

Livestock and poultry production and supply is one of the significant food sectors in which more production can lead to a decrease in dependence on exports and earning foreign exchange. Poultry farming is a vital industry for sustainable food supply in all countries. In this research, intelligent applications and solutions in the poultry industry are identified and prioritized using the simultaneous evaluation of criteria and alternatives (SECA) method based on criteria representing the sustainable development. Analysis showed that eighteen principal fields of intelligent solutions are identified in the poultry industry. The weights obtained for sustainable development criteria based on the SECA method are economic (0.351), social (0.3383), and environmental (0.3065) in order of value. Economic sustainability should be most important in implementing smart solutions-based projects in the poultry industry. One of the main challenges of the agricultural sector, especially the poultry industry, is traditional production utilization which leads to the overuse of land capacity. Globalization trends, climate changes, moving from a fossil fuel-based economy to an environment-based economy, competition for land, freshwater, and labor shortage have also led to more complications in supplying nutrition. Considering the potential of smart solutions in realizing sustainable development objectives, it is suggested to focus more on the environmental aspects of poultry industry projects.

Keywords: Internet of things, Poultry industry, Sustainable development, Smart solutions, SECA method

Introduction

Due to its tight relationship with the environment, the agriculture industry has the most destructive effect on the environment (Quintero and González, 2018). In order to efficiency higher and realize greater environmental compliance, we need to identify scientific and environmental-friendly methods. Various variables and parameters are

influential in agricultural development, such as water, soil, livestock inputs, organizational services, and proper management of natural resources. One of the challenges of developing countries is the limited resources and ignorance of farmers in correctly using resources (Bani Asadi and Mehrjerdi Zare, 2010). In general, the development of the agricultural sector has various environmental effects, such as the emission of greenhouse gases, the destruction of biodiversity, pollution caused by fertilizers and pesticides, soil degradation, and increased risk to human health (DeLonge, 2016). Considering the importance and role of agriculture in the development communities of and environmental concerns on the one hand and global challenges such as food security and

¹⁻ Associate Professor, Department of Management, Alzahra University, Tehran, Iran

^{(*-} Corresponding Author Email: a.khadivar@alzahra.ac.ir)

²⁻ Ph.D. of Industrial Management, Department of Management and Economics, Tarbiat Modares University, Tehran, Iran

³⁻ Master of IT Management, Department of Management, Alzahra University, Tehran, Iran

population growth on the other hand, it seems necessary to implement extensive measures to realize sustainability in agriculture (Wang, 2017).By achieving targets such as reducing poverty, guaranteeing sustainable patterns of and consumption, production taking immediate action to resolve climate change and its effects, the protectingand sustainable use of oceans, seas, and natural resources (Williams et al., 2018), agriculture performs a vital responsibility in achieving the Development Goals Sustainable (SDGs) approved in September 2015 by 193 countries in order to improve the social, economic and environmental conditions of the world (GeSI, 2016).

The Internet of Things (IoT) is one of the innovations of the digital age using advanced and related technologies such as mobile and wireless communication technology, Nanotechnology, identification technology based on radio waves, and smart sensor technology that can connect all objects in any time and place by anything or anyone.

One of the applications of IoT is poultry farming, which can turn a manual farm into a modern semi-automatic poultry farm. In addition, the system can be installed on the android mobile applications and help control operations such as feeding, object detection, water spraying, and gas reduction in poultry farms. The proposed system can reduce the need for human labor to feed the chickens, reduce unwanted gas, and control temperature in the farm fully automatically. Therefore, this system reduces cost, time, workforce. and environmental pollution (Azarinfar, 2015). Another achievement of the IoT is precision livestock farming (PLF) techniques, established in the last few decades.

The world population is expected to reach 10 billion people by 2050 (United Nation Website, 2023). In order to eliminate hunger and supply the necessary food for all these 10 billion people, the current capacity of agriculture should be increased by about 70%. It is impossible to achieve this objective without relying on scientific innovations. Today, smart agriculture, which refers to the usage of technologies like Internet of Things, sensors, location systems, robots and artificial intelligence on farms, has introduced information and communication technologies as an influential factor in the efficiency and profitability of agriculture (O'Grady and O'Hare, 2017).

Information and communication technologies (ICT) have a favorable potential for improving efficiency, effectiveness, and productivity. However, these technologies are rarely used in agriculture. Small changes in production or efficiency can significantly impact the resulting profitability (O'Grady and O'Hare, 2017).Smart agriculture can construct a homogeneous path, including sanctioned techniques and technologies. Such a path is determined through market comparison and segmentation. One of the objectives of smart agriculture is to realize diversitv in technologies, network the components of the agricultural sector, and ultimately move crop and livestock production systems toward sustainable agriculture (Walter et al., 2017).

Poultry farming is one of the vital industries sustainable food supply. The for implementation of a smart poultry farm (SPF) includes a smart system for automatic food feeding, water sprinklers to control the temperature of the environment, and also the use of soil mixture to reduce gas in the environment. The user can remotely control the system through the android mobile applications. The operation of this smart system, in the first place, leads to the reduction of human labor activity. Also, the development of automatic chicken-feeding devices can be very useful for the growth of the poultry industry. In existing systems, chickens are fed manually by human labor. The proposed system can replace the role of the worker in the nutrition of poultry and fulfill a semiautomatic process in the poultry industry. Also, it is very important to save and adjust the high expenses of poultry houses, including the construction cost, labor cost, fuel costs of heaters, the amount of electricity consumed by lamps and fans and etc. Relying on modern science in the development of SPF provides the possibility of saving costs (Williams *et al.*, 2018). Smart systems help poultry farmers to control their poultry farming activities. This system can facilitate poultry management and monitoring with wireless sensors and mobile solutions. Also, environmental parameters such as temperature, light, and ammonia gas are automatically controlled (Archana and Uma, 2018).

The current study regarding the purpose is considered applied research. At the same time, it is classified in the framework of descriptive research because the researcher describes smart solutions in the poultry industry based on sustainability criteria and subsequently and prioritizes evaluates the identified components and criteria in the form of a case study in the poultry industry, especially the laying hens sector. Therefore, considering the potential of the Internet of Things technology and smart solutions in creating a new path of innovative research in the field of agriculture, as well as the increasing speed of the production of scientific resources, it is necessary to identify smart solutions in the poultry industry based on sustainability criteria. To the best of our knowledge, there has been no research on smart solutions in the poultry industry based on sustainability criteria in domestic and foreign literature. As a result, based on the new approach of simultaneous evaluation of criteria and alternatives (SECA) in multi-criteria decision-making, this research has identified smart solutions in the poultry industry and then prioritized these solutions.

Background of Study

Due to the unstable production costs and global economic uncertainty, the role of PLF in sustainable food production and processing is very important. This technique uses wireless technology to collect data through the Internet of Things. One of the goals of smart agricultural systems is providing enough data to producers and ranchers to optimize the efficiency of the agricultural system and, as a result, increase the overall performance of animals or agricultural systems. The major role of PLF is related to the optimal reduction of losses in the entire production process (Molo et al., 2009). By reducing the need for manual observations and human decisions, PLF systems facilitate the automation of these processes and reduce the time and effort required to manage large numbers of livestock. PLF systems provide real-time monitoring and livestock management. Livestock management through PLF is sometimes done as a unique livestock management approach (Halachmi et al., 2019). This process allows producers to manage a larger number of animals with a reliable level of care (Smith et al., 2015). Individual livestock management in large poultry farms containing thousands of birds is not always possible. However, it is possible to use PLF technology to control a subset of birds and use these inputs to assess flock health (Dalimour, 2017). According to previous studies, the review and prioritization of smart solutions in the poultry industry have not been done in any research. After reviewing the research literature, smart applications and sustainability criteria have been identified in the poultry industry, presented in Table1.

Methodology and data

According to the review of the research literature in the field of sustainable development criteria in agriculture, all the final criteria and sub-criteria identified are presented in Table 2. It should be noted that the sustainable development criteria mentioned in agriculture are all in the class of positive criteria.

Methodology Steps

In 2022, about two thousand poultry holdings were active in the laying hens' sector in Iran. The statistical population selected in this research includes faculty members of Alzahra university and poultry industry experts on poultry industry management and smart computer applications. The statistical sample of this research is selected from among the companies active in the poultry industry based on sampling methods.

396	Journal of Agricultural Economics	& Development	Vol. 36, No. 4, Win	ter 2023
-----	-----------------------------------	---------------	---------------------	----------

Table 1- Identifying innovative smart	applications in the poultry industry	
Application	Resource	Field
Environmental monitoring systems (To control environmental inputs, including temperature, air speed, ventilation rate, substrate quality, humidity and concentration of gases such as carbon dioxide and ammonia) Precision feeding systems (Technology to achieve accurate food conversion rate and maintain bird weight)	(Chowdhury and Morey, 2019), (Bora <i>et al.</i> , 2020), (Bustamante <i>et al.</i> , 2012), (David <i>et al.</i> ,2015), (Jackman <i>et al.</i> , 2015), (Calvet <i>et al.</i> , 2014), (Epp, 2019), (Bordin <i>et al.</i> ,2013), (McDougal,2018) (Astill <i>et al.</i> , 2020),(Park <i>et al.</i> , 2022), (Zuidhof <i>et al.</i> , 2017), (Hadinia <i>et al.</i> , 2018), (Zuidhof, 2018), (Xin and Liu, 2017)	
Poultry welfare monitoring systems (Technology to understand the welfare of birds in terms of temperature, humidity, etc.)	(Melor <i>et al.</i> , 2020), (Astill <i>et al.</i> , 2020),(Park <i>et al.</i> , 2022),(Sassi <i>et al.</i> , 2016)	
Digital imaging (Achieving movement patterns of chickens to evaluate factors related to welfare)	(Corkery <i>et al.</i> , 2013), (Marchoka <i>et al.</i> , 2013), (Silvera <i>et al.</i> , 2017), (Colles <i>et al.</i> , 2016), (Sassi <i>et al.</i> , 2016), (Vanderhasselt <i>et al.</i> , 2013)	
Analysis of bird sounds (Evaluation of the sound of birds as an indicator of health and welfare)	(Manteuffel <i>et al.</i> , 2004), (Fontana <i>et al.</i> , 2015), (Bright, 2008), (Carroll <i>et al.</i> , 2014), (Rizwan <i>et al.</i> , 2017)	IoT
Infrared thermal imaging (Control of the chicken's health status by determining the surface temperature of objects based on infrared rays)	(Nääs <i>et al.</i> , 2014), (Shinder <i>et al.</i> , 2019)	
Raman spectroscopy (Imaging technique to assess the gender of the chicken embryo)	(Galli <i>et al.</i> , 2016), (Neethirajan <i>et al.</i> , 2017), (Carol <i>et al.</i> , 2014), (Galli <i>et al.</i> , 2016), (Peebles,2018)	
Wearable sensors for the detection of avian influenza virus (Clinical symptom detection sensor and quick virus diagnosis)	(Neethirajan <i>et al.</i> , 2017), (Okada <i>et al.</i> , 2009), (Okada <i>et al.</i> , 2014)	
Avian influenza virus biosensors (Biological receptor to detect the presence of a pathogen, protein, nucleic acid, etc.)	(Astill <i>et al.</i> 2020), (Nuñez and Ross, 2019), (Luka <i>et al.</i> , 2015), (Chen and Neethirajan, 2015)	
Internet of things and smart poultry farming	(Park <i>et al.</i> , 2022), (Banhazi, 2009),(Bello and Zeadally,2015),(Zuidhof <i>et al.</i> , 2017)	
Clustering to monitor the growth status of chickens and real- time disease diagnosis	(Aengwanich et al., 2012), (Ghufran Ahmed et al., 2021)	
PLF technology and data	(Astill <i>et al.</i> , 2020), (Banhazi, 2009)	
Data collection and storage	(Banhazi, 2009), (Schuetz <i>et al.</i> , 2018), (Smith <i>et al.</i> , 2015), (Chen <i>et al.</i> , 2014), (Wolfert <i>et al.</i> , 2017)	Data
Data access for smart poultry management systems	(Bumanis <i>et al.</i> , 2022), (Davis, 2016)	mining
Data governance	(Information Builders, 2011), (Wizman <i>et al.</i> , 2018), (Saykota, 2016)	0
Big data analysis systems in the poultry industry	(Sicular, 2013), (Kamilaris <i>et al.</i> , 2017), (Wolffort <i>et al.</i> , 2017), (Chen <i>et al.</i> , 2014), (Manika <i>et al.</i> , 2011)	
Tracking the chickens in poultry halls to determine the time of rest, the time of feeding, etc.	Ronald and Siarhei, 2012), (Rani and Devarajan, 2012), (Praveen and Satish, 2012), (Zhang <i>et al.</i> , 2007)	RFID Tags
Mobile management system and farm management system to transfer and receive farm environmental information	Chakchai et al., 2014	Mobile technology and GPS mapping
Note: a. abbreviation: Radio-free	equency identification (RFID)	

Khadiver et al., Recognizing and Prioritizing Smart Solutions in the Poultry Industry based on Sustainability ... 397

	Table 2- The final criteria of sustainable development								
The main criterion	Sub criterion	Resource							
Economical	Productivity	(Veisi <i>et al.</i> , 2016; Chiou <i>et al.</i> , 2005; Quaddus and Siddique, 2001; Rezaei Moghaddam and Karami, 2008)							
Economicai	Profitability	(Rezaei-Moghaddam and Karami, 2008; Quaddus and Siddique, 2001)							
	Employment	(Senoret et al., 2022), (Rezaei-Moghaddam and Karami, 2008)							
	Quality of life	(Comim and Hirai, 2022), (Rezaei-Moghaddam and Karami, 2008)							
Social	Fairness	(Quaddus and Siddique, 2001; Rezaei-Moghaddam and Karami, 2008)							
	Partnership	(Rezaei-MoghaddamandKarami,2008)							
	Environmental	(Gunnarsdottir et al., 2022), (Comim and Hirai, 2022), (Rezaei-Moghaddam							
	protection	and Karami, 2008); (Zarei, Mohammadian and Ghasemi, 2016)							
Environmental	Reasonable use of	(Rezaei-MoghaddamandKarami, 2008)							
Environmentai	resources	(Rezaci-wognaddallialldRafalli, 2008)							
	Quality of products	(Bordin <i>et al.</i> , 2022), (Rezaei-Moghaddam and Karami, 2008; Poursaeed <i>et al.</i> , 2010)							

A total of 40 questionnaires have been distributed among 20 experts. The first 20 questionnaires have been distributed to identify the components and change and remove some components. The information from the second batch of questionnaires has been used to prioritize alternatives and criteria through the SECA method. This method was presented by Keshavarz-Ghorabaee et al. (2018) in research entitled "simultaneous evaluation of criteria and alternatives in multicriteria decision making."The purpose of this method is to determine the total score of the alternatives and the weight of the criteria at the same time. To achieve this goal, a multiobjective nonlinear mathematical model is formulated.

Research Steps

In order to identify and prioritize smart solutions in the poultry industry based on sustainability criteria, a literature review and a study of references and background papers have been studied. As Figure 1 illustrates the steps of methodology including i) extracting criteria from literature review and interviewing with exert; ii) the relevant components and indicators were identified and finalized through consultation with experts; subsequently, the importance score and weight of the criteria have been calculated with the help of poultry industry experts through the Finally, SECA method and iv) their prioritization and evaluation have been

completed (Keshavarz-Ghorabaee *et al.*, 2018).

SECA Method

The steps to implement the SECA method proposed by Keshavarz-Ghorabaee *et al.* (2018) are as follows:

First, the $n \times m$ decision matrix, including n alternatives and m criteria, is prepared as follows.

$$\mathbf{X} = \begin{bmatrix} x_{11} & \cdots & x_{1m} \\ \vdots & \ddots & \vdots \\ x_{n1} & \cdots & x_{nm} \end{bmatrix}$$

Where X_{ij} is the evaluation of the ith alternative concerning the jth criterion.

Then the decision matrix is normalized based on the following relations:

$$X^{N} = \begin{cases} x_{11}^{N} \cdots x_{1m}^{N} \\ \vdots & \ddots & \vdots \\ x_{n1}^{N} \cdots & x_{nm}^{N} \end{cases}$$
$$x_{ij}^{N} = \begin{cases} \frac{x_{ij}}{\max k x_{kj}} & \text{if } j \in BC \\ \frac{\min k x_{kj}}{x_{ij}} & \text{if } j \in NC \end{cases}$$

Where BC includes profit-focused criteria (or positive criteria), and NC includes costfocused criteria (or negative criteria).

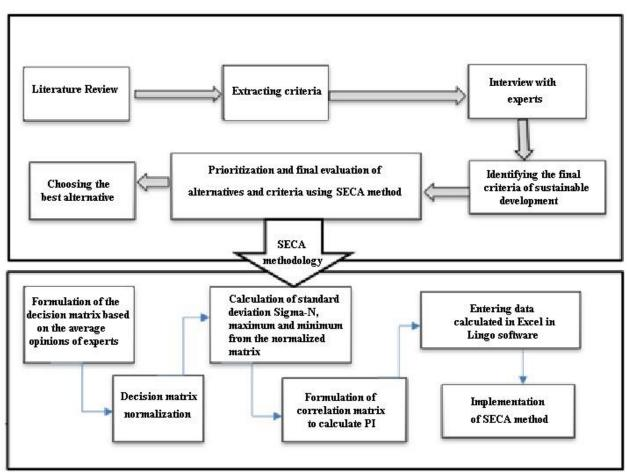


Figure 1- The research procedure

1

The standard deviation of the elements of each vector can provide the information of intra-criteria. The correlation between each pair of criteria vectors in the decision matrix is calculated to obtain information on intercriteria. This correlation is denoted by rji. The following relationship can show the difference between the jth criterion and other criteria.

$$\pi j = \sum_{i=1}^{m} (1 - rji)$$
(1)

Increasing the variance in the vector of a criterion (j) and increasing the difference between criterion j and other criteria increases the importance (weight) of the criterion. Accordingly, the normalized values of σ_j^N and π_j^N are defined as reference points for the weights of the criteria. These values can be calculated as follows:

$$\sigma_j^N = \frac{\sigma_j}{\sum_{i=1}^m \sigma_i} \tag{2}$$

$$\pi_j^N = \frac{\pi_j}{\sum_{i=1}^m \pi_i} \tag{3}$$

In light of the above, a nonlinear multiobjective programming model is obtained as follows:

$$\max S_i = \sum_{j=1}^m w_j x_{ij}^N \quad , \quad \forall_i \in (4)$$

$$\{1, 2, 3, \cdots, n\}$$

$$nin \lambda_b = \sum_{i=1}^m (w_i - \sigma_i^N)^2 \tag{5}$$

$$\min \lambda_{c} = \sum_{i=1}^{m} (w_{i} - \Pi_{i}^{N})^{2}$$
(6)

s.t
$$\sum_{i=1}^{m} w_i = 1$$
 (7)

$$w_j \le 1, \forall_i \in \{1.2.3 \cdots m\}$$
 (8)

$$w_j \ge, \forall_i \in \{1.2.3 \cdots m\}$$
(9)

Equation 4 increases the overall performance of each alternative. Also, equations 5 and 6 minimize the weight criteria deviation from each criterion's reference points. Equation 7 guarantees that the sum of the weights is equal to 1. Equations 8 and 9

determine the weights of the criteria for some values in the interval $[\varepsilon, 1]$. It should be said that ε is a small positive parameter considered a lower bound for the criterion weight. In this method, the value of this parameter is set equal to 0.003. To optimize the above model, we can convert the objective function into a constraint. A single-objective relationship is formulated as follows.

$$Max Z = \lambda_a - \beta (\lambda_b + \lambda_c) \tag{10}$$

s.t
$$\lambda_a \leq S_i$$
, $\forall_i \in \{1, 2, 3, \cdots, n\}$ (11)

$$S_i = \sum_{i=1}^{m} w_i x_{ii}^{N} = 1$$
 , $\forall_i \in$ (12)

$$\{1.2.3 \cdots n\}$$

$$\lambda_{a} = \sum_{\substack{j=1\\m}}^{m} (w_{j} - \sigma_{j}^{N})^{2} \tag{13}$$

$$\lambda_{a} = \sum_{j=1}^{m} (w_{j} - \Pi_{j}^{N})^{2}$$
(14)

$$\sum_{j=1}^{m} w_j = 1 \tag{15}$$

$$w_j \le 1, \forall_i \in \{1, 2, 3, \cdots, m\}$$
 (16)

$$w_j \ge , \forall_i \in \{1, 2, 3, \cdots, m\}$$
 (17)

According to the objective function of the model above, the minimum overall performance score of the alternatives is maximized. Since the deviation from the reference points must be minimal, their differences from the objective function are calculated with the coefficient B. This coefficient affects the importance of achieving reference points of weight criteria. The overall performance score of each alternative (Si) and the weight of each criterion (wj) are determined by solving this model. Model formulation and calculations have been done in Lingo software.

Data Acquisition

Primary data, including smart solutions and sustainable development criteria in the poultry industry, have been extracted and listed in the Table 3.

Using the questionnaire, extracting options related to smart solutions in the poultry industry will be prioritized based on sustainable development criteria in agriculture.

Results

The proposed model can simultaneously determine the overall performance score of the alternatives and the objective weight of the poultry industry's criteria. In order to verify the SECA method, the objective weight of the criteria and the overall performance of the resulting alternatives are analyzed.

Table 3- Related alternatives to smart solutions in the poultry industry	,
Alternatives	Symbol
Environmental monitoring systems	A1
Precision feeding systems	A2
Welfare monitoring systems	A3
Digital imaging	A4
Analysis of bird sounds	A5
Infrared thermal imaging	A6
Raman spectroscopy	A7
Wearable sensors for the detection of avian influenza virus	A8
Avian influenza virus biosensors	A9
Internet of things and smart poultry farming	A10
Clustering to monitor the growth status of chickens and real-time disease diagnosis	A11
PLF technology and data	A12
Data collection and storage	A13
Data access for smart poultry management systems	A14
Data governance	A15
Big data analysis systems in the poultry industry	A16
Tracking the chickens in poultry halls Using RFID tags	A17
Mobile management system and GPS mapping	A18

Table 4- Related alternatives to smart solutions in the poultry industry							
Attributes	Symbol						
Productivity	C1						
Profitability	C2						
Employment	C3						
Quality of Life	C4						
Fairness	C5						
Partnership	C6						
Environmental protection	C7						
Reasonable use of resources	C8						
Quality of products	С9						

The results show that determining the appropriate value for the component (β) facilitates the determination of the sustainability weight for the criteria and performance scores of the alternatives. Finally, the results of the SECA method are compared with the results of the SD and CRITIC methods.

Related alternatives to smart solutions in the poultry industry are listed in Table 4.

In this section, final model is executed using the normalized decision matrix table data and various values for the coefficient β = (0.1, 0.2, 0.3, 0.4, 0.5, 1, 2, 3, 4, 5). After execution of the model, ten sets of weights for the criterion are obtained. The different weight values of the criteria resulting from the change of β value are shown in Table 3. Figure 2 also shows the variation of these weights.

r	Table 3- Different weight values of the criteria resulting from changing the value of β													
					β									
	0.1	0.2	0.3	0.4	0.5	1	2	3	4	5				
W1	0.1273	0.1550	0.1571	0.1539	0.1517	0.1404	0.1339	0.1278	0.1247	0.1228				
W2	0.1281	0.1197	0.1208	0.1217	0.1225	0.1162	0.1097	0.1083	0.1077	0.1072				
W3	0.2751	0.2368	0.2001	0.1789	0.1661	0.1375	0.1271	0.1200	0.1164	0.1142				
W4	0.2743	0.2579	0.2158	0.2025	0.1952	0.1617	0.1311	0.1230	0.1191	0.1166				
W5	0.0246	0.0783	0.0939	0.1123	0.1240	0.1283	0.1215	0.1159	0.1131	0.1113				
W6	0.0010	0.0010	0.0010	0.0010	0.0010	0.0498	0.0880	0.0994	0.1049	0.1085				
W7	0.1457	0.1188	0.1281	0.1326	0.1351	0.1325	0.1284	0.1259	0.1245	0.1238				
W8	0.0010	0.0010	0.0362	0.0479	0.0542	0.0770	0.0963	0.1019	0.1046	0.1064				
W9	0.0230	0.0316	0.0469	0.0492	0.0501	0.0565	0.0640	0.0778	0.0850	0.0892				

Table 4	I- Ranl	king cr	iteria	accord	ling to	diff	eren	t val	ues c	ofβ
rank					β					
	0.1	0.2	0.3	0.4	0.5	1	2	3	4	5
W1	5	3	3	3	3	2	1	1	1	2
W2	4	4	5	5	6	6	6	6	6	7
W3	1	2	2	2	2	3	4	4	4	4
W4	2	1	1	1	1	1	2	3	3	3
W5	6	6	6	6	5	5	5	5	5	5
W6	8	8	9	9	9	9	8	8	7	6
W7	3	5	4	4	4	4	3	2	2	1
W8	8	8	8	8	7	7	7	7	8	8
W9	7	7	7	7	8	8	9	9	9	9

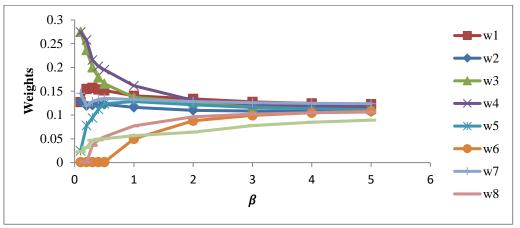


Figure 2- Variation of criteria weight according to different values of ^β

As shown in Figure 2, when the values of β are greater than 3 ($\beta \ge 3$), the criteria weights are more sustainable.

Now, to verify the results, the criteria weights are also determined using other methods. Two methods, SD and CRITIC, have been chosen for comparative analysis. The weights of the criteria obtained from these three methods are shown in Table 5. If the correlation value is greater than 0.6, there is a reasonable link between the results (Walters, 2009). Table 6 shows the correlation values between the results.

	STD	CRITIC
W1	0.1022	0.1155
W2	0.1082	0.1104
W3	0.1020	0.1178
W4	0.1084	0.1073
W5	0.0883	0.1295
W6	0.1259	0.1187
W7	0.1122	0.1121
W8	0.1264	0.1041
W9	0.1266	0.0845
. (Completting h	· · · · · · · · · · · · · · · · · · ·	······································
e 6- Correlation b	etween the weights of the crit	
	STD	CRITIC
0.1	-0.4168	CRITIC 0.1174
	STD	CRITIC
0.1 0.2	-0.4168 -0.5770	CRITIC 0.1174 0.2065
0.1 0.2 0.3	-0.4168 -0.5770 -0.6275	CRITIC 0.1174 0.2065 0.2046
0.1 0.2 0.3 0.4	-0.4168 -0.5770 -0.6275 -0.6889	CRITIC 0.1174 0.2065 0.2046 0.2410
0.1 0.2 0.3 0.4 0.5	-0.4168 -0.5770 -0.6275 -0.6889 -0.7273	CRITIC 0.1174 0.2065 0.2046 0.2410 0.2676
0.1 0.2 0.3 0.4 0.5 1	-0.4168 -0.5770 -0.6275 -0.6889 -0.7273 -0.7805	CRITIC 0.1174 0.2065 0.2046 0.2410 0.2676 0.4223
0.1 0.2 0.3 0.4 0.5 1 2	STD -0.4168 -0.5770 -0.6275 -0.6889 -0.7273 -0.7805 -0.7594	CRITIC 0.1174 0.2065 0.2046 0.2410 0.2676 0.4223 0.6431

As shown in Table 6, the correlation values for $\beta \ge 3$ are greater than 0.6 (these values are highlighted in bold in the table). Likewise, $\beta=3$ can be a suitable threshold value for performing calculations in the proposed method. Now, the overall performance score of each criterion is calculated by the proposed model based on the normalized decision matrix table, as well as β values and, subsequently, the weight of the obtained criteria. The calculated scores of the alternatives' overall performance

and correlation ranking are presented in Tables 7 and 8, respectively. Additionally,

_

performance scores are visualized in Figure 3.

	Table '	7- Overa	all perfo	rmance	scores o	f alterna	atives wi	th differ	ent valu	les of β
					β					
	0.1	0.2	0.3	0.4	0.5	1	2	3	4	5
S1	0.683	0.671	0.652	0.647	0.644	0.627	0.612	0.603	0.598	0.596
S2	0.653	0.650	0.628	0.618	0.612	0.578	0.553	0.539	0.532	0.528
S3	0.636	0.629	0.615	0.610	0.606	0.582	0.564	0.553	0.548	0.545
S4	0.709	0.716	0.690	0.681	0.677	0.639	0.609	0.592	0.584	0.579
S5	0.734	0.753	0.727	0.724	0.723	0.681	0.641	0.624	0.615	0.609
S6	0.657	0.674	0.656	0.651	0.649	0.615	0.586	0.570	0.563	0.558
S7	0.674	0.678	0.656	0.649	0.645	0.614	0.589	0.576	0.569	0.565
S8	0.796	0.784	0.752	0.740	0.733	0.689	0.656	0.639	0.631	0.626
S9	0.722	0.722	0.695	0.686	0.682	0.642	0.610	0.594	0.586	0.581
S10	0.652	0.650	0.631	0.627	0.625	0.595	0.569	0.557	0.551	0.547
S11	0.672	0.680	0.667	0.661	0.657	0.630	0.610	0.598	0.592	0.588
S12	0.750	0.758	0.727	0.718	0.714	0.674	0.640	0.623	0.615	0.609
S13	0.636	0.639	0.622	0.617	0.615	0.583	0.556	0.543	0.536	0.532
S14	0.642	0.640	0.616	0.610	0.606	0.575	0.550	0.536	0.530	0.526
S15	0.672	0.673	0.671	0.671	0.671	0.650	0.634	0.625	0.621	0.618
S16	0.636	0.629	0.615	0.610	0.606	0.575	0.550	0.548	0.548	0.548
S17	0.636	0.629	0.615	0.610	0.606	0.575	0.550	0.536	0.530	0.526
S18	0.636	0.629	0.615	0.610	0.606	0.616	0.626	0.624	0.622	0.621

Table 8- Ranking the overall performance scores of alternatives according to different values of β

					β					
	0.1	0.2	0.3	0.4	0.5	1	2	3	4	5
A1	6	10	10	10	10	8	6	6	6	6
A2	11	11	12	12	13	15	15	16	16	16
A3	14	15	17	17	14	14	13	13	14	14
A4	5	5	5	5	5	6	9	9	9	9
A5	3	3	3	2	2	2	2	3	4	4
A6	10	8	8	8	8	10	11	11	11	11
A7	7	7	9	9	9	11	10	10	10	10
A8	1	1	1	1	1	1	1	1	1	1
A9	4	4	4	4	4	5	7	8	8	8
A10	12	12	11	11	11	12	12	12	12	13
A11	9	6	7	7	7	7	8	7	7	7
A12	2	2	2	3	3	3	3	5	5	5
A13	14	14	13	13	12	13	14	15	15	15
A14	13	13	14	14	14	18	16	17	17	17
A15	8	9	6	6	6	4	4	2	3	3
A16	16	15	15	14	14	16	16	14	13	12
A17	16	15	17	14	14	16	16	17	17	18
A18	16	15	15	17	14	9	5	4	2	2

	Table 9- Spearman's correlation coefficient of the resulting ranks													
	β													
	0.1	0.2	0.3	0.4	0.5	1	2	3	4	5				
0.1	1.000	0.964	0.947	0.938	0.938	0.843	0.759	0.672	0.619	0.613				
0.2	0.964	1.000	0.977	0.969	0.963	0.836	0.722	0.640	0.596	0.590				
0.3	0.947	0.977	1.000	0.986	0.986	0.894	0.782	0.720	0.679	0.673				
0.4	0.938	0.969	0.986	1.000	0.990	0.870	0.735	0.673	0.622	0.614				
0.5	0.938	0.963	0.986	0.990	1.000	0.915	0.793	0.729	0.679	0.668				
1	0.843	0.836	0.894	0.870	0.915	1.000	0.959	0.926	0.896	0.885				
2	0.759	0.722	0.782	0.735	0.793	0.959	1.000	0.976	0.959	0.948				
3	0.672	0.640	0.720	0.673	0.729	0.926	0.976	1.000	0.992	0.987				
4	0.619	0.596	0.679	0.622	0.679	0.896	0.959	0.992	1.000	0.997				
5	0.613	0.590	0.673	0.614	0.668	0.885	0.948	0.987	0.997	1.000				

As shown in Figure 3 and Table 7, when the value of β is greater than 3 ($\beta \ge 3$), the performance of alternatives is more distinct and stable.

In order to check the sustainability of the ranking criteria in different values of β , the Spearman correlation coefficient of the rankings in each column of Table 8 is calculated. The results are reflected in Table 9. As shown in Table 9, when the values of β are greater than 1, the ranks have complete sustainability. It can be said that $\beta=3$ is a suitable threshold value for determining the overall performance score and ranking of alternatives.

The results show that determining the appropriate value for the coefficient (β) facilitates realizing the sustainability weight for the criteria and performance scores for the alternatives. Table 10 shows the weight of sustainability criteria for $\beta = 3$.

Table 11showsthe prioritization ofalternativesbasedontheperformance scores.

Smart solutions in the poultry industry in order of priority are rapid diagnosis/point of care diagnosis, smart systems for poultry management, analysis of bird sounds, mobile technology, GPS mapping, sensors, and new poultry technologies in operations. environmental monitoring systems, communication between sensors and used equipment, wearable sensors to detect avian influenza viruses, digital imaging, Raman thermal imaging, spectroscopy, infrared biosensors for detection of avian influenza virus, welfare monitoring systems, data privacy and security, distributed data storage systems, precision feeding systems, poultry tracking using RFID tags, and other data storage systems such as cloud-based operating systems and hybrid storage systems (Table 11).

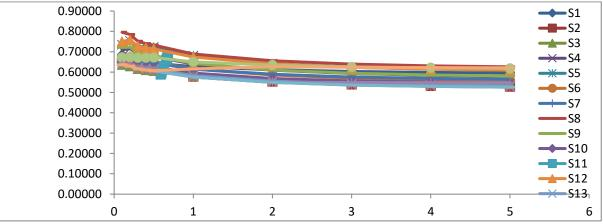


Figure 3- Variability in overall performance scores associated with β value

Table 10- Prioritizing sustainability criteria in the poultry industry based on the SECA method for ($\beta = 3$)				
Criteria symbol	Criteria	Weight of criteria	Ranking of criteria	
C1	Productivity	0.1278	1	
C 2	Profitability	0.1083	6	
C 3	Employment	0.1200	4	
C 4	Quality of Life	0.1230	3	
C 5	Fairness	0.1159	5	
C 6	Partnership	0.0994	8	
C 7	Environmental protection	0.1259	2	
C 8	Reasonable use of resources	0.1019	7	
C 9	Quality of products	0.0778	9	

Table 11- Prioritizing solutions and achievements based on smart applications in the poultry industry based on the SECA method according to (β =3)			
Alternatives symbol	Alternatives	Weight of alternatives	Ranking
A1	Environmental monitoring systems	0.603	6
A2	Precision feeding systems	0.539	16
A3	Poultry welfare monitoring systems	0.553	13
A4	Digital imaging	0.592	9
A5	Analysis of bird sounds	0.624	3
A6	Infrared thermal imaging	0.570	11
A7	Raman spectroscopy	0.576	10
A8	Rapid diagnosis/point of care diagnosis	0.639	1
A9	Wearable sensors for the detection of avian influenza virus	0.594	8
A10	Avian influenza virus biosensors	0.557	12
A11	Communication between sensors and equipment used	0.598	7
A12	Sensors and new technologies in poultry operations	0.623	5
A13	Distributed data storage systems	0.543	15
A14	Other data storage systems, such as cloud-based operating systems and hybrid storage systems	0.536	17
A15	Smart systems for poultry management	0.625	2
A16	Data privacy and security	0.548	14
A17	Poultry tracking using RFID tags	0.536	17
A18	Mobile technology and GPS mapping	0.624	4

Conclusion

Over the past few decades, various methods for multi-criteria decision-making have been proposed. Most of these methods evaluate several alternatives based on a default set of criteria weights. In addition, there are methods to determine the objective and subjective weight of the criteria. In this study, a new approach was introduced for applying the method of simultaneous evaluation of criteria and alternatives (SECA). Subsequently, a nonlinear multi-objective mathematical model was formulated based on the introduced approach. The objective function of the model seeks to maximize the overall performance of each alternative according to the diversity of intra-criteria and inter-criteria information and the decision matrix. The results show that determining the appropriate value for the coefficient (β) can facilitate the determination

of sustainability weights for criteria and performance scores for alternatives. In the research process, smart solutions in the poultry industry were first identified based on the SECA method. Based on the analysis, 18 main areas of smart solutions in the poultry industry were determined. The identified innovative applications were prioritized based on sustainable development criteria in the next step.

The weights obtained for sustainable development criteria based on the SECA method are economic (0.351), social (0.3383), and environmental (0.3065) in order of value. Economic sustainability should be most important in implementing smart solutionsbased projects in the poultry industry. One of the main challenges of the agricultural sector, especially the poultry industry, is traditional production utilization which leads to the overuse of land capacity. Also, the globalization trends, climate changes, moving from a fossil fuel-based economy to an environment-based economy, competition for land, freshwater, and labor shortage have led to more complications in supplying nutrition.

Considering the potential of smart solutions in realizing sustainable development objectives, it is suggested to focus more on the environmental aspects of poultry industry projects.

References

- 1. Archana, M.P., & Uma, S.K.(2018). Monitoring and controlling of poultry farm using IOT, *International Journal of Innovation Research in Computer and Communication Engineering* 6(4).
- Aengwanich, W., Intarakhamhaeng, M., Wandee, J., Nongbua, T., Chaiyasak, S., Srikot, P., Thammasar, K., Junsanitsri, N., Sritongtuam, K., & Tawinwaang, T. (2012). Poultry Production Clusters (PPCs) after AI Outbreaks in Thailand: Past, Present and Future Direction, *International Journal of Poultry Science 11*(8): 541-550.
- 3. Astill, J., Dara, R.A., Fraser, E.D.G., & Sharif, S. (2020). Smart poultry management: smart sensors, big data, and the internet of thing, *Computers and Electronics in Agriculture* 170: 105291.
- 4. Banhazi, T. (2009). Precision Livestock farming: a suite of electronic systems to ensure the application of best practise management on livestock farms. Aust. *Journal Multi-disciplinary Engineering* 7. https://doi.org/10.1080/14488388.2009.11464794.
- 5. Baniasadi, M., & Zare Mehrjerdi, M.R. (2010). Studying the effects of optimal cultivation pattern on rural poverty: case study of Orzoo'iyeh District in Baft (Kerman Iran), *Journal of Agricultural Economics* 4(2): 183-209.
- 6. Bello, O., & Zeadally, S. (2015). Intelligent device-to-device communication in the internet of things. *IEEE Syst. Journal* 10: 1–11. https://doi.org/10.1109/JSYST.2014.2298837.
- Bora, R.R., Lei, M., Tester, J.W., Lehmann, J., & You, F. (2020). Life cycle assessment and technoeconomic analysis of thermochemical conversion technologies applied to poultry litter with energy and nutrient recovery. ACS Sustain. *Chemistry Engineering* 8(22). https://doi.org/10.1021/acssuschemeng.0c02860.
- 8. Bordin, F.M., Linke, B.S., Fredel, M.C., Xavier, F.A., & Weingaertner, W.L. (2022). Grinding sustainability analysis using a fatigue failure-related product life indicator, *CIRP Journal of Manufacturing Science and Technology* 38: 1-15.
- 9. Bright, A. (2008). Vocalizations and acoustic parameters of flock noise from feather pecking and non-feather pecking laying flocks. Br. *Poultion Science* 49: 241249. https://doi.org/10.1080/00071660802094172.
- 10. Bumanis, N., Arhipova, I., Paura, L., Vitols, G., & Jankovska, L. (2022). *Data conceptual model for smart poultry farm management system*, 3rd International Conference on Industry 4.0 and Smart Manufacturing, 517-526.
- 11. Bustamante, E., Guijarro, E., García-Diego, F.J., Balasch, S., Hospitaler, A., & Torres, A.G. (2012). Multisensory system for is temporal measurements to assess indoor climatic conditions in poultry farms. *Sensors (Switzerland)* 12: 5752–5774.https://doi.org/10.3390/s120505752.
- Calvet, S., Campelo, J., Estellés, F., Perles, A., Mercado, R., Serrano, J., Calvet, S., Campelo, J.C., Estellés, F., Perles, A., Mercado, R., & Serrano, J.J. (2014). Suitability evaluation of multipoint simultaneous CO₂ sampling wireless sensors for livestock buildings. *Sensors* 14: 10479–10496. https://doi.org/10.3390/s140610479.
- 13. Carroll, B.T., Anderson, D. V., Daley, W., Harbert, S., Britton, D.F., & Jackwood, M.W. (2014). *Detecting symptoms of diseases in poultry through audio signal processing*. 2014 IEEE Glob. Conf. Signal Inf. Process. 1132–1135. https://doi.org/10.1109/GlobalSIP.2014.7032298.

- 14. Chakchai, S., Mongkonchai, N., Aimtongkham, P., Wijitsopon, K., & Rujirakul, K. (2014). An evaluation of data-mining classification models for network intrusion detection. In 4th international conference on digital information and communication technology and it's applications (pp. 90–94). Bankok.
- 15. Chen, J., Hu, T., Wu, J.H., Si, H.P., & Lin, K.Y. (2014). Applications of internet of things in facility agriculture. *Applied Mechanics and Materials* 685: 517–523. https://doi.org/10.4028/www.scientific.net/AMM.685.517.
- Chen, L., & Neethirajan, S. (2015). A homogenous fluorescence quenching based assay for specific and sensitive detection of influenza virus *Ahemag glutininantigen*. *Sensors* (Basel) 15: 8852–8865. https://doi.org/10.3390/s150408852.
- 17. Chen, M., Mao, S., & Liu, Y. (2014). Big data: A survey. Mob. Networks *Appl*. 19: 171–209. https://doi.org/10.1007/s11036-013-0489-0.
- 18. Chowdhury, E.U., & Morey, A. (2019). Intelligent packaging for poultry industry, *Pultry Scince Association Inc.* 791-800.
- Colles, F.M., Cain, R.J., Nickson, T., Smith, A.L., Roberts, S.J., Maiden, M.C.J., Lunn, D., & Dawkins, M.S., (2016). Monitoring chicken flock behavior provides early warning of infection by human pathogen Campylobacter. *Proc. R. Soc. B Biology Science* 283: 1–6. https://doi.org/10.1098/rspb.2015.2323.
- 20. Comim, F., & Hirai, T. (2022). Sustainability and human development indicators: a poset analysis, *Ecological Economics* 198: 107470.
- 21. David, B., Mejdell, C., Michel, V., Lund, V., & Oppermann Moe, R. (2015). Air quality in alternative housing systems may have an impact on laying hen welfare. PartII—Ammonia. Anim. *Open Access Journal from MDPI* 5: 886–896. https://doi.org/10.3390/ani5030389.
- 22. De Longe, M.S., Miles, A., & Carlisle, L. (2016). Investing in the transition to sustainable agriculture. *Environmental Science & Policy* 55: 266-273.
- Epp, M. (2019). Poultry Technology: Rise of the robots [WWW Document]. Can. Poult.URL https://www.canadianpoultrymag.com/production/new-technology/rise-ofthe-robots-30876?jjj=1570740094606 (accessed 10.10.19).
- 24. FAO. (2017). Ending poverty and hunger by investing in agriculture and rural areas. Food and Agriculture Organization of the United Nations (FAO).
- Fontana, I., Tullo, E., Butterworth, A., & Guarino, M. (2015). An innovative approach to predict the growth in intensive poultry farming. *Computer Electronic Agriculture* 119: 178– 183. https://doi.org/10.1016/j.compag.2015.10.001.
- 26. GeSI. (2016). How Digital Solutions Will Drive Progress Towards The Sustainable Development Goals. Brussels: Global e-Sustainability Initiative (GeSI).
- 27. Ghasemi, R., Mohaghar, A., Safari, H. (2016). "Prioritization of IoT technology applications in the Iranian health sector: a stimulus for sustainable development", Faculty of Management, University of Tehran, 8(1). (In Persian)
- 28. Gunnarsdottir, J., Davidsdottir, B., Worrell, E., & Sigurgeirsdottir, S. (2022). Indicators for sustainable energy development: an Icelandic case sturdy, *Energy Policy* 164: 112926.
- 29. Halachmi, I., Guarino, M., & Bewley, J. (2019), Smart animal agriculture: application of realtime sensors to improve animal well-being and production. *Annu. Rev. Animal Bioscience* 7: 403–25
- 30. Huang, L., & Liu, Ch. (2016) "The Application Mode in Urban Transportation Management Based on Internet of Things", Proceedings of the 2nd International Conference on Computer Science and Electronics Engineering (ICCSE 2013) B. Nonnecke, M. Bruch," IoT & Sustainability: Practice, Policy and Promise", Center for Information Technology Research in the Interest of Society& the Banatao Institute University of California.

Khadiver et al., Recognizing and Prioritizing Smart Solutions in the Poultry Industry based on Sustainability ... 407

- 31. Hadinia, S.H., Carneiro, P.R.O., Ouellette, C.A., & Zuidhof, M.J. (2018). Energy partitioning by broiler breeder pullets in skip-a-day and precision feeding systems. *Poultry Science*. http://doi.org/10.3382/ps/pey283.
- 32. Information Builders. (2011). Seven Steps to Effective Data Governance: A White Paper.
- 33. Jackman, P., Ward, S., Brennan, L., & Corkery, G. (2015). Application of wireless technologies to forward predict crop yields in the poultry production chain. *CIGR Journal* 17: 287–295.
- Kamilaris, A., Kartakoullis, A., & Prenafeta-Boldú, F.X. (2017). A review on the practice of big data analysis in agriculture. *Computer Electronic Agriculture* 143: 23–37. https://doi.org/10.1016/J.COMPAG.2017.09.037.
- Kesharavz-Ghorabaee, M., Amiri, M., Zavadskas, E.K., Turshis, Z., & Antucheviciene, J. (2018). Simultaneous evaluation of criteria and alternatives (SECA) for multi-criteria decisionmaking, *INFORMATICA 29*(2): 265-280.
- Kocovic, P., Behringer, R., Ramachandran, M., & Mihajlovic, R. (2017). Emerging Trends and Applications of the Internet of Things. Hershey, PA: IGI Global. http://doi.org/10.4018/978-1-5225-2437-3.
- 37. Manika, J., Chui, M., Brown, B., Bughin, J., Dobbs, R., & Byers, A.H. (2011). Big Data: The Next Frontier for Innovation, Competition, and Productivity. McKinsey Global Institute.
- Marchewka, J., Watanabe, T.T.N., Ferrante, V., & Estevez, I. (2013). Welfareassessmentinbroiler farms: Transect walks versus individual scoring. *Pollution Science* 92: 2588–2599. https://doi.org/10.3382/ps.2013-03229.
- 39. Manteuffel, G., Puppe, B., & Schön, P.C. (2004). Vocalization of farm animals as ameasureofwelfare. *Appl. Animal Behavier Science* 88: 163–182. https://doi.org/10.1016/j.applanim.2004.02.012.
- 40. Merad, M., Dechy, N., Serir, L., Grabisch, M., & Marcel, F. (2013). Using a multi-criteria decision aid methodology to implement sustainable development principles within an organization. *European Journal of Operational Research* 224(3): 603-613. http://doi.org/10.1016/j.ejor.2012.08.019.
- 41. McDougal, T. (2018). Poultry World French poultry robot up and running, https://www.poultryworld.net/Meat/Articles/2018/1/Frenchpoultry-robotup-and-running-231202E/(accessed 1.22.19).
- 42. Mohammadian, A., Heidari Dehvaei, J., & Ghorbani, A. (2020). Prioritize IoT applications in agriculture using sustainable development indicators. *Iranian Agricultural Economics and Development Research* 51(4): 759-745. (Persian)
- Mohammadzadeh, A., Ghafoori, S., Mohammadian, A., Mohammadkazemi, R., Mahbanooei, B., & Ghasemi, R. (2018). A Fuzzy Analytic Network Process (FANP) approach for prioritizing internet of things challenges in Iran. *Technology in Society* 53: 124-134. http://doi.org/10.1016/j.techsoc.2018.01.007.
- 44. Nääs, I.A., Garcia, R.G., & Caldara, F.R. (2014). Infrared thermal image for assessinganimalhealth and welfare. *Journal Animal Behavier Biometeorology* 2: 66–72. https://doi.org/10.14269/2318-1265/jabb.v2n3p66-72.
- Neethirajan, S., Tuteja, S., Huang, S.-T., & Kelton, D. (2017). Recent advances inwearablesensors for animal and livestock health management. *Biosens. Bioelectron* 98: 398– 407. https://doi.org/10.1016/j.sbsr.2016.11.004.
- 46. Nuñez, I.A., & Ross, T.M. (2019). A review of H5Nx avian influenza viruses. *Ther. Adv. Vaccin. Immunother.* 7: 2515135518821625. http://doi.org/10.1177/2515135518821625.
- 47. Luka, G., Ahmadi, A., Najjaran, H., Alocilja, E., Derosa, M., Wolthers, K., Malki, A., Aziz, H., Althani, A., &Hoorfar, M. (2015). Microfluidics integrated biosensors: A leading

technology towards lab-on-A-chip and sensing applications. *Sensors (Switzerland)* 15: 30011–30031. https://doi.org/10.3390/s151229783.

- 48. Obedient Langroudi, S.H., & Shamsai, E. (2007). Rural development based on agricultural continuity and sustainability, *Geographical Research Quarterly* 86: 85-104. (In Persian)
- 49. Okada, H., Itoh, T., Suzuki, K., & Tsukamoto, K. (2009). Wireless sensor system fordetection avian influenza outbreak farms at an early stage. *IEEE Sensors* 1374–1377. https://doi.org/10.1109/ICSENS.2009.5398422.
- 50. Okada, H., Suzuki, K., Kenji, T., & Itoh, T. (2014). Applicability of wireless activity sensor network to avian influenza monitoring system in poultry farms. *Journal Sens. Technology* 4: 18–23.
- 51. O'Grady, M.J., & O'Hare, G.M.J.I. (2017). Modelling the smart farm. 4(3): 179-187.
- Park, M., Britton, D., Daley, W., MsMurray, G., Navaei, M., Samoylov, A., Usher, C., & Xu, J. (2022). Artificial intelligence, sensors, robots, and transportation systems drive an innovative future for poultry broiler and breeder management, *Animal Frontiers* 12(2): 40-48.
- 53. Poursaeed, A., Mirdamadi, M., Malekmohammadi, I., & Hosseini, J. (2010). The partnership models of agricultural sustainable development based on Multiple Criteria Decision Making (MCDM) in Iran. *African Journal of Agricultural Research* 5(23): 3185-3190.
- 54. Praveen, K., & Satish, C. (2012). An intelligent system based on sensor integration & sensor fusion. *International Journal of Advanced Research in Computer Science and Software Engineering* 2(3): 2277–2283.
- 55. Quaddus, M., & Siddique, M. (2001). Modelling sustainable development planning: A multicriteria decision conferencing approach. *Environment International* 27(2-3): 89-95. http://doi.org/10.1016/S0160-4120(01)00066.
- 56. Quintero-Angel, M., & González-Acevedo, A. (2018): Tendencies and challenges for the assessment of agricultural sustainability. *Agriculture, Ecosystems & Environment* 254: 273-281.
- 57. Regan, A. (2019). 'Smart farming'in Ireland: A risk perception study with key governance actors. *NJAS-Wageningen Journal of Life Sciences* 90: 100292.
- 58. Rezaei-Moghaddam, K., & Karami, E. (2008). A multiple criteria evaluation of sustainable agricultural development models using AHP. *Sustainable Agricultural Development Models* 10(4): 407-426.
- Rizwan, M., Carroll, B.T., Anderson, D.V., Daley, W., Harbert, S., Britton, D.F., & Jackwood, M.W. (2017). *Identifying rale sounds in chickens using audio signals for early disease detection in poultry*. 2016 IEEE Glob. Conf. Signal Inf. Process. Glob. 2016 - Proc. 55–59. https://doi.org/10.1109/GlobalSIP.2016.7905802.
- 60. Ronald, B., & Siarhei, S. (2012). Experiments for evaluating sensors' precision in wireless sensor networks. *International Journal of Ad Hoc, Sensor & Ubiquitous Computing 3*(3): 105–121.
- 61. Rani, K.S.S., & Devarajan, N. (2012). Multi objective sensor node deployment in wireless sensor networks. *International Journal of Engineering Science and Technology* 4(4): 1262–1266.
- 62. Sandelowski, M., & Barroso, J. (2006). *Handbook for Synthesizing Qualitative Research*. New York: Springer Publishing Company, Inc.
- 63. Sassi, N. Ben, Averós, X., Estevez, I. (2016). Technology and poultry welfare. *Animals* 6: 1–21. https://doi.org/10.3390/ani6100062.
- 64. Schuetz, C.G., Schausberger, S., & Schrefl, M. (2018). Building an active semantic data ware house for precision dairy farming. *Journal Organ. Computer Electronic Commer.* 28: 122–141. https://doi.org/10.1080/10919392.2018.1444344.

Khadiver et al., Recognizing and Prioritizing Smart Solutions in the Poultry Industry based on Sustainability ... 409

- 65. Senoret, A., Ramirez, M., & Rehner, J. (2022). Employment and sustainability: the relation between precarious work and spatial inequality in the neoliberal city, *World Development* 153: 105840.
- 66. Shang, X. (2012). "Internet of Things (IOT) Service: Architecture and its application in E_Commerce", *Journal of Electronic Commerce in Organizations 10*(3): 44-55.
- 67. Shinder, D., Rusal, M., Giloh, M., & Yahav, S. (2009). Effect of repetitive acute cold exposures during the last phase of broiler embryogenesis on cold resistance through the lifespan. *Poult. Science* 88: 636–646. https://doi.org/10.3382/ps.2008-00213.
- 68. Sicular, S. (2013). Gartner's Big Data Definition Consists of Three Parts, Not to Be Confused with Three "V"s [WWW Document]. URLhttps://www.forbes.com/sites/gartnergroup/2013/03/27/gartners-big-datadefinitionconsists-of-three-parts-notto-be-confused-with-threevs/#4912508b42f6 (accessed 5.22.18).
- Silvera, A.M., Knowles, T.G., Butterworth, A., Berckmans, D., Vranken, E., & Blokhuis, H.J. (2017). Lameness assessment with automatic monitoring of activity in commercial broiler flocks. *Poult. Science* 96: 2013–2017. https://doi.org/10.3382/ps/pex023.
- Smith, D., Lyle, S., Berry, A., Manning, N., Zaki, M., & Neely, A. (2015). Internet of animal health things opportunities and challenges data and analytics: Internet of Animal Health Things. https://doi.org/10.13140/RG.2.1.1113.8409.
- 71. Sun. Chunling. (2012). "*Application of RFID Technology for Logistics on Internet of Things*", AASRI Conference on Computational Intelligence and Bioinformatics, Published by Elsevier.
- 72. Vanderhasselt, R.F., Sprenger, M., Duchateau, L., & Tuyttens, F.M. (2013). Automated assessment of footpad dermatitis in broiler chickens at the slaughter-line: Evaluation and correspondence with human expert scores. *Poult. Science* 92: 12–8. https://doi.org/ 10.3382/ps.2012-02153.
- 73. Veisi, H., Liaghati, H., & Alipour, A. (2016). Developing an ethics-based approach to indicators of sustainable agriculture using analytic hierarchy process (AHP). *Ecological Indicators* 60: 644-654.
- 74. Verma, N., & Usman, A. (2016). Internet of Things (IoT): A relief for Indian farmers. 2016 IEEE Global Humanitarian Technology Conference (GHTC) (pp. 831-835). Seattle: IEEE.
- 75. Walters, S.J. (2009). Quality of Life Outcomes in Clinical Trials and Health-Care Evaluation: A Practical Guide to Analysis and Interpretation. Wiley, New York.
- Walter, A., Finger, R., Huber, R., & Buchmann, N. (2017). Opinion: Smart farming is key to developing sustainable agriculture. *Proceedings of the National Academy of Sciences 114*(24): 6148–6150. http://doi.org/10.1073/pnas.1707462114.
- 77. Wang, T.-C., & Lee, H.-D. (2009). Developing a fuzzy TOPSIS approach based on subjective weights and objective weights. *Expert Systems with Applications* 36(5): 8980–8985.
- 78. Wang, Y., & Qi, H. (2012). "Research of intelligent transportation system based on the internet of things frame", *Wireless Engineering and Technology* 3(3): 21471. http://doi.org/10.4236/wet.2012.33023.
- 79. Weersink, A., Fraser, E., Pannell, D., Duncan, E., & Rotz, S. (2018). Opportunities and challenges for big data in agricultural and environmental analysis. *Annual Review of Resource Economics* 10: 19-37.
- Williams, J., Alter, T., & Shrivastava, P. (2018). Systemic governance of sustainable agriculture: Implementing sustainable development goals and climate-friendly farming. *Outlook on Agriculture* 47(3): 192-195. http://doi.org/10.1177/0030727018795907.
- 81. Xin, J., & Zazueta, F.J.A.E.I.C.J. (2016). Technology trends in ICT-towards data-driven, farmer centered and knowledge-based hybrid cloud architectures for smart farming 18(4): 275-279.

- 82. Xin, J., & Zazueta, F. (2016). Technology trends in ICT–towards data-driven, farmer-centered and knowledge-based hybrid cloud architectures for smart farming. Agricultural Engineering International: *CIGR Journal* 18(4): 275-279.
- 83. Xin, H., & Liu, K. (2017). Precision livestock farming in egg production. Animal Front. 7: 24. https://doi.org/10.2527/af.2017.0105.
- 84. Wolfert, S., Ge, L., Verdouw, C., & Bogaardt, M.J. (2017). Big data in smart farming-a review. Agricultural Systems 153: 69-80.
- 85. Zarei, M., Mohammadian, A., & Ghasemi, R. (2016). Internet of things in industries: a survey for sustainable development. *Innovation and Sustainable Development 10*(4): 419-442.
- Zhang, Q., Yang, X.L., Zhou, Y.M., Wang, L.R., Guo, X.S. (2007). A wireless solution for greenhouse monitoring and control system based on Zig Bee technology. *Journal of Zhejiang University Science* 8(10): 1584–1587.
- 87. Zuidhof, M.J. (2018). Lifetime productivity of conventionally and precision-fedbroilerbreeders. *Poult. Science* In Press. https://doi.org/10.3382/ps.
- Zuidhof, M.J., Fedorak, M.V., Ouellette, C.A., & Wenger, I.I. (2017). Precision feeding: Innovative management of broiler breeder feed intake and flock uniformity. *Poult. Science* 96: 2254–2263. https://doi.org/10.3382/ps/pex013.

https://jead.um.ac.ir

مقاله پژوهشی جلد ۳۶ شماره ۴، زمستان ۱۴۰۱، ص. ۴۱۱–۳۹۳

شناسایی و اولویت بندی راه حل های هوشمند در صنعت طیور براساس معیارهای پایداری

آمنه خدیور '*- فاطمه مجیبیان'- زهرا ترکاشوند"

تاریخ دریافت: ۱۴۰۱/۰۳/۲۱ تاریخ پذیرش: ۱۴۰۱/۰۶/۲۳

چکیدہ

یکی از بخشهای غذایی که تولید هر چه بیشتر در آن میتواند ضمن از بین بردن وابستگی به خارج صادرات ارزآوری نیز داشته باشد، بخش تولید و عرضه دام و طیور است. مرغداری صنعت مهمی برای تأمین پایدار غذا در کشورها میباشد. در این پژوهش کاربردها و راهحلهای هوشمند در صنعت طیور شناسایی شده و با استفاده از شاخصهای توسعه پایدار و با بهره گیری از روش ارزیابی همزمان معیارها و گزینهها (SECA) به اولویت بندی این کاربردها پرداخته شده است. بر اساس تحلیلهای صورت گرفته ۱۸ حوزه اصلی از راهحلهای هوشمند در صنعت مرغداری شناسایی گردیده است. اوزان شاخصهای توسعه پایدار بر اساس روش SECA آفتصادی (۱۰٬۳۵۱)، اجتماعی (۲۰٬۳۸۳) و زیست محیطی (۲۰٬۶۵) نشان میدهد که برای شاخصهای توسعه پایدار بر اساس روش SECA اقتصادی (۱۰٬۳۵۱)، اجتماعی (۲۰٬۳۸۳) و زیست محیطی (۲۰٬۶۰۵) نشان میدهد که برای پیاده سازی پروژههای مبتنی بر راهحلهای هوشمند در صنعت مرغداری بایستی بیشتر به پایداری اقتصادی اهمیت دا. این در حالیست که یکی از پالشهای اصلی که بخش کشاورزی بخصوص صنعت مرغداری بایستی بیشتر به پایداری اقتصادی اهمیت داد. این در حالیست که یکی از زطرفیت زمین استفاده کند. علاوه بر آن جهانی شدن، تغییرات آب و هوایی، حرکت از اقتصاد مایتی بر سوخت فسیلی به سوی اقتصاد مبتنی بر محیطزیست و رقابت بر سر زمین، آب شیرین و نیروی کار منجر به پیچیدگیهای بیشتر و ایجاد چالش تغذیه در جهان و بهرهبرداری اضافی شده است. با توجه به پتانسیل بالقوهٔ راهحلهای هوشمند در تحقق اهداف توسعهٔ پایدار، پیشنهاد میشود که بیشتر بر روی جهان و بهرهبرداری اضافی شده است.

واژدهای کلیدی: اینترنت اشیا، توسعهٔ پایدار، راهحلهای هوشمند، روش SECA، صنعت طیور

۱ و ۳- بهترتیب دانشیار گروه مدیریت و کارشناس ارشد، دانشگاه الزهرا، تهران، ایران

۲- دکترای تخصصی، دانشکده مدیریت و اقتصاد، دانشگاه تربیت مدرس



^{(*-} نویسنده مسئول: Email: a_khadivar@yahoo.com)