Iranian Food Science and Technology Research Journal Vol. 19, No. 3, Aug.-Sep. 2023, p. 79-94

نشریه پژوهشهای علوم و صنایع غذایی ایران جلد ۱۹، شماره ۳، مرداد- شهریور ۱۴۰۲ ص. ۹۴-۷۹



Research Article Homepage: http://ifstrj.um.ac.ir



The Effect of Persian Gum Coating Enriched with Pomegranate Seed Oil on the Quality of Mexican Lime (*Citrus aurantifolia*)

M. Mohammadi¹, S. Aghaei Dargiri², S. Rastegar³*

Received: 2023.05.17 Revised: 2023.06.25 Accepted: 2023.07.01 Available Online: 2023.07.10

How to cite this article:

Mohammadi, M., Aghaei Dargiri, S., & Rastegar, S. (2023). The effect of Persian gum coating enriched with pomegranate seed oil on the quality of Mexican lime (*Citrus aurantifolia*). *Iranian Food Science and Technology Research Journal*, 19(3), 79-94. https://doi.org/10.22067/ifstrj.2023.82418.1257

Abstract

The use of edible coatings has been considered as an effective solution to improve the shelf life and quality of fruits. In this research, increase in the shelf life of citrus fruits (Citrus aurantifolia cv. Mexican lime) coated with Persian gum and pomegranate seed oil was investigated. Different treatments of lemon fruit coated with Persian gum and pomegranate seed oil with concentrations (zero (control), 0.5% and 1% gum, combination of 0.5% and 1% gum and pomegranate seed oil, 0.05% and pomegranate seed oil 0.05 percent) were prepared and after 24 days of storage at ambient temperature (20 \pm 2 °C and relative humidity of 50-60 percent) were statistically evaluated in the form of a completely random design with three replications. The results of this research showed that the treatments used had an effective role in controlling the weight loss of fruit during storage. Thus, the lowest percentage of weight loss was observed in the pomegranate seed oil treatment. Except pomegranate seed oil treatment, other treatments showed less TSS than the control. In most of the treatments, the content of phenol, flavonoid and antioxidant was at a higher level than the control. The average comparison results showed that the fruits coated with 1% gum (85.36 units/ml) showed significantly more peroxidase activity than the control (60.35 U/ml). Persian gum edible coating 1% and 0.5% as well as Persian gum 1% in combination with pomegranate seed oil significantly controlled the activity of polyphenol oxidase enzyme. The treated samples showed less yellowness (b*) than the control. In general, the best marketability was observed in fruits coated with 1% gum. Therefore, it is recommended to use this coating to preserve the freshness and quality of the Mexican lime fruit during storage in the environment.

Keywords: Antioxidant, Edible coatings, Mexican lime, Postharvest

Introduction

Lime (*Citrus aurantifolia* cv. Mexican lime) is an acidic citrus fruit of great economic importance, grown in tropical and subtropical regions, accounting for 5% of worldwide citrus production (Dunkersley *et al.*, 2018). According to data from the World Food and Agriculture Organization, the cultivation area of citrus fruits is 9.3 million hectares and yields an annual production of 132 million tons. Iran is ranked ninth in the world for lime production, while global lime production is estimated at approximately 21 million tons per year (FAO, 2019). The color of the fruit is a crucial determinant of the quality and marketability of citrus fruits (Ma *et al.*, 2023). Given the lime's economic importance, it's crucial to preserve its quality using environmentally-friendly techniques that benefit both people and the

^{1, 2} and 3- Ph.D. Student, Former Ph.D. Student and Associate Professor, Department of Horticultural Sciences, Faculty of Agriculture and Natural Resources,

University of Hormozgan, Bandar Abbas, Iran, respectively.

^{(*-} Corresponding Author Email: rastegarhort@gmail.com) DOI: 10.22067/ifstrj.2023.82418.1257

planet, especially during long-term storage (Champa *et al.*, 2020).

Using edible coatings is a vital approach to reducing food waste and maintaining the quality of agricultural products (Ezati et al., 2022: Otoni et al., 2017: Galus et al., 2020: Hoffmann et al., 2019). Immersing fruits in an edible coating form a thin layer on the fruit, which can enhance tissue quality, preserve color and volatile compounds, and inhibit microbial growth by reducing respiration and transpiration (Mahfoudhi et al., 2014). Natural coatings with antimicrobial agents, antioxidants, nutrients, flavorings, enzymes, and colors have been explored in various foods (Mohammadi et al., 2016; Motallebi et al., 2017). To produce edible coatings, natural gums are a highly promising alternative due to their biocompatibility, cost-effectiveness, nontoxicity, and wide availability (Salehi, 2020; Yun et al., 2022). A study by Shahbazi and Shavisi (2020) found that gum-based coatings and films significantly decreased microbial proliferation in bananas during storage. Guar gum coating enhanced the preservation quality of green mangoes and delayed their ripening (Naeem et al., 2018). However, limited research has been conducted on Mexican lime during storage, despite its increasing socioeconomic significance over time. Thus, this research aims to assess the viability of using an edible coating derived from Farsi gum, either alone or in combination with pomegranate seed oil, to enhance the storage quality of lime.

Materials and Methods

Lime (*Citrus aurantifolia* cv. Mexican lime) fruit in the mature green stage (when the fruit is juicier) was harvested from a commercial orchard in Hormozgan province, Rodan City, River section at geographical coordinates (57°29°E and 27°59°N) according to technical criteria. Only fruits with uniform size, absence of defects and mechanical damage were chosen for the experiment. The fruits were washed and then treated with a one-minute wash of 0.05% sodium hypochlorite solution to disinfect them.

Preparation of Coatings

Preparation of coating using Persian gum (acquired from Rihan Gam Persian Company) involved gradually dissolving the gum in water and stirring for 30 minutes at room temperature. The resulting solution was stored in a refrigerator for 24 hours. Two concentrations of Persian gum coating, 0.5% and 1%, were prepared. То create different coating treatments, glycerol (0.5% w/v), pomegranate seed oil (0.05% w/v), and Tween 80 were sequentially added to the prepared gum solution at room temperature. The treatments included a control, gum 0.5%, gum 1%, gum 0.5% and 1% with pomegranate seed oil 0.05%, and pomegranate seed oil 0.05%. Lime fruits were coated by immersion in coating solution at room temperature for 5 minutes, and after the surface coating dried, they were stored in disposable plastic containers for 24 days at a temperature of 20 ± 2 °C and a relative humidity of 50-60% (Khaledian et al., 2021). Finally, the weight loss factor, soluble solids, phenol content, antioxidant, total flavonoid, peroxidase and polyphenol oxidase activity, peel color (a*, b* and L*), and marketability of lime fruits were evaluated.

Weight Loss

The fruits were weighed using a digital scale with an accuracy of 0.1 grams, and the percentage of weight loss was calculated using following formula (Dong and Wang, 2018):

WL (%) = $(w_1 - w_2) \times 100/w_1$ (1)

(WL: Weight loss percentage, W_1 : Primary weight in grams, W_2 : Secondary weight in grams).

Total Soluble Solids

The Brix degree of the fruit juice was measured using a digital refractometer (DBR95, Taiwan) (Barry *et al.*, 2004).

Phenol Content

To measure the phenolic content of the fruit juice, 0.5 mL of lime juice was mixed with 3 milliliters of 85% methanol and kept in the refrigerator for 24 hours. Then, 150 μ L of the

methanolic extract and 750 μ L of Folin's reagent (10%) were added to the mixture and left for 5 minutes. Next, 600 μ L of 7.5% sodium carbonate solution was added to the mixture, and the sample was placed on a shaker in the dark for 2 hours and then the absorbance was read using a spectrophotometer at 750 nm (Ordonez *et al.*, 2006).

Antioxidants activity

The antioxidant activity of the fruit juice was measured using the 2,2-dipheny-1picrylhydrazyl (DPPH) free radical inhibition method. To do so, 30 μ L of 85% methanol extract from the fruit and 1170 μ L of DPPH (150 μ mol) were combined and shaken for 1 minute. After keeping the samples in the dark for 40 minutes, the absorbance was read with a spectrophotometer at 515 nm and the antioxidant activity was calculated using the following formula (Bourtoom, 2008).

DPPH % = (Ablank- Asample / Ablank) \times 100 (2)

Total Flavonoids

To measure flavonoids, 200 μ L of methanolic extract was mixed with 600 μ L of 85% methanol, 40 μ L of 10% aluminum chloride, 40 μ L of potassium acetate, and 1120 μ L of distilled water and incubated at room temperature for 30 minutes. The absorbance was then measured using a spectrophotometer at 415 nm (Chang *et al.*, 2002).

Peroxidase and Polyphenol Oxidase Activity

To prepare the extract, $500 \ \mu L$ of lime juice was mixed with a potassium buffer (pH: 7.4) containing 1 M EDTA and 1% PVP at 4 °C. The resulting mixture was centrifuged at 13,000 rpm at 4° C for 20 minutes, and the supernatant was used to investigate the activities of peroxidase and polyphenol oxidase.

The peroxidase enzyme activity of the fruit juice was measured using the method of Maehly and Chance (1954) with some modifications. In this method, 30 μ L of the extracted sample was mixed with 1 mL of peroxidase solution containing 10 μ mol of

guaiacol, 5 μ mol of hydrogen peroxide, and 50 μ mol of potassium phosphate buffer, and the absorbance was read at 470 nm for 1 minute. The extinction coefficient used to calculate the enzyme unit was equivalent to 26.6 mM⁻¹Cm⁻¹, and the peroxidase enzyme activity was expressed in U/ mL FW.

For the measurement of polyphenol oxidase activity, pyrogallol was used as an enzyme precursor. The reaction mixture included 2.5 ml of potassium buffer (50 mM and pH 7), 200 μ l of 0.02 M pyrogallol, and 100 μ l of enzyme extract. The absorbance of the samples was measured at 420 nm after 3 minutes. The extinction coefficient used to calculate the enzyme unit was 6.2 mM⁻¹Cm⁻¹, and the polyphenol oxidase enzyme activity was expressed in U/ mL FW.

Peel color and Marketability

The peel color of the fruit was measured using a colorimeter (Minolta CR400, Japan) based on the color characteristics L*, a*, and b* (Zhou *et al.*, 2010). The evaluation of the marketability of fruits was done according to the appearance characteristics of the fruits and the scoring method. The grading criteria included aroma, color uniformity, dryness, rotting, and the appearance of the fruit, and scores from 1 to 5 were assigned to them. 1poor, 2- average, 3- good, 4- very good, 5excellent. Asghari and Aghdam, 2010).

Statistical Analysis

The experiment was conducted using a completely randomized factorial design with three repetitions, and each repetition included 9 fruits. The data were analyzed using SAS software version 9.4, and the means were compared using the LSD test at a significance level of 5%.

Results and Discussion Fruit Weight Loss

The results of the analysis of variance showed that the treatments had a significant effect on preventing weight loss of lime fruit during storage (24 days) at a probability level of 1%. The pomegranate seed oil treatment (12.5%) had the greatest effect (Fig. 1). The reduction in fruit mass during storage can be attributed to the loss of water content resulting from alterations in surface transfer resistance towards water vapor, alongside variations in respiratory activity and the emergence of minute apertures that facilitate the exchange of atmospheric gases between the interior and exterior environments (Shahid and Abbasi, 2011). To prevent post-harvest weight loss, regulating the factors that trigger metabolic

activity in fruit tissue is imperative. Coatings can be an efficient barrier against carbon dioxide, oxygen, and moisture, curtail respiration, and minimize water loss and oxidation reactions (Dong and Wang, 2018). Studies have shown that the use of gum Arabic coatings on guava (Murmu and Mishra, 2017) and banana (Maqbool *et al.*, 2011) fruits at an ambient temperature effectively maintained fruit weight, which is consistent with our results.

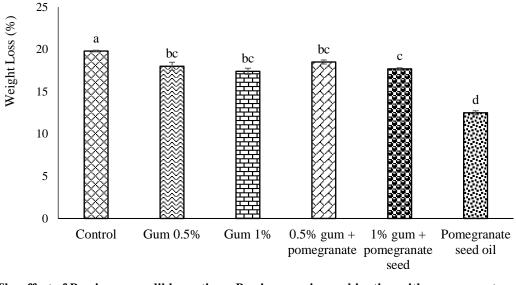


Fig. 1- The effect of Persian gum edible coatings, Persian gum in combination with pomegranate seed oil and pomegranate seed oil on the weight loss of lime fruit stored at ambient temperature The same letters have no significant difference with each other at the probability level of p≤0.05.

Total Soluble Solids (TSS)

The analysis of variance showed that the treatments had a significant effect on the dissolved solids at a 1% probability level. The gum treatment of 0.5% (6.5%) had the lowest soluble solids compared to the control (7.9%) (Fig. 2). The quantity of dissolved substances in fruit is a key marker of fruit maturation (Kazemi *et al.*, 2011). The increase in soluble substances during storage is due to hydrolysis of starch to sugar (Wang *et al.*, 2013). Storage leads to increased concentration of dry matter and destruction of the cell wall, resulting in a rise in soluble solids and a decrease in fruit

juice content (Khorram et al., 2017; Dhall, 2013). Edible coatings can prevent the escalation of soluble solids in fruit by reducing respiration, altering the internal fruit atmosphere, and increasing carbon dioxide while decreasing oxygen and ethylene (Dong and Wang, 2018). During storage, organic acids degrade more rapidly than sugars, resulting in slight sweetness in the fruit (Razzaq et al., 2014). Blood oranges (Habibi and Ramezanian, 2017), oranges (Rasouli et al., 2019), and limes (Atrash et al., 2018) have shown an increase in the soluble solids.

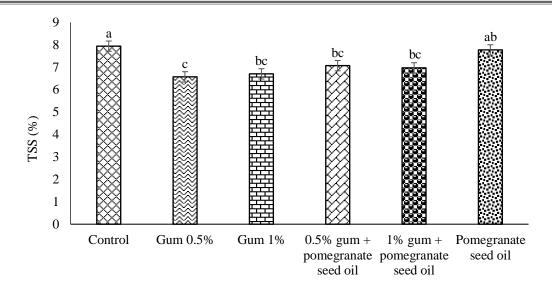


Fig. 2- The effect of Persian gum edible coatings, Persian gum in combination with pomegranate seed oil and pomegranate seed oil on soluble solids of lime fruit stored at ambient temperature The same letters have no significant difference with each other at the probability level of p≤0.05.

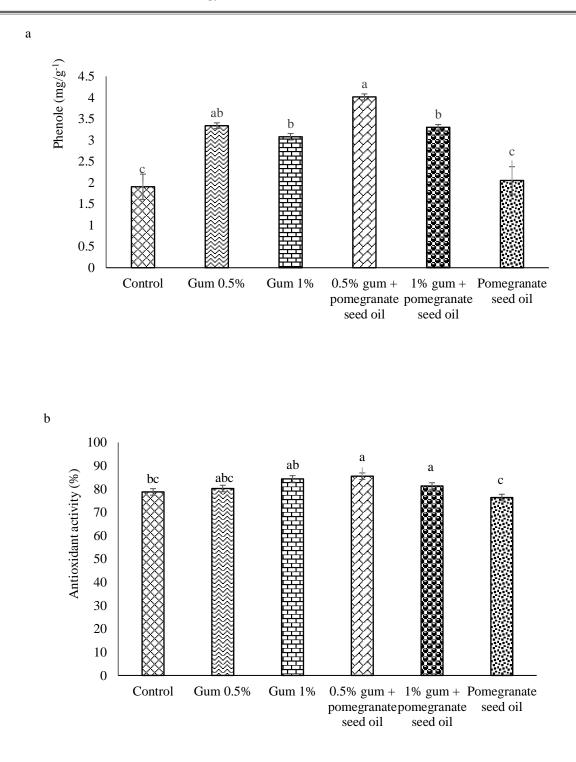
Phenol

The variance analysis of data showed that all treatments had a significant effect on lime phenol at a 1% probability level. The 0.5% gum treatment with pomegranate seed oil (4.01 mg/g) had significantly higher phenol content than the control (1.9 mg/g) (Fig. 3a). Previous research on tomato (Uckoo et al., 2015) and papaya (Addai et al., 2013) showed that the use of gum Arabic retained phenolic compounds in the plants, which is consistent with our results. Similarly, previous research on blood orange (Habibi and Ramezanian, 2017), orange (Rasouli et al., 2019; Khorram et al., 2017), and guava (Nair et al., 2018) were also observed the effects of using food coatings in maintaining phenol content.

Antioxidants activity

The variance analysis of the data showed that the interaction effect of the treatments on the lime antioxidant activities was significant at a 1% probability level. The 0.5% and 1% lime gum treatments with 8.57% and 3.22%

pomegranate seed oil had a higher content of antioxidants compared to the control (Fig. 3b). The increased antioxidant activity in these fruits can be attributed to their higher total phenol content, as there is a positive correlation between the quantity of phenol and antioxidant activity (Khaliq et al., 2016). Habibi and Ramezanian (2017) showed that antioxidant activity and phenol levels shift in parallel over the course of storage, as the generation of free radicals in fruits due to aging and stress prompts the deployment of antioxidants by fruit cells to counteract their deleterious effects. Thus, interventions that reduce respiration, alleviate stress, mitigate aging, and preserve the cellular concentration of antioxidants may be effective (Asghari and Aghdam, 2010). Nair et al. (2018) and Shah et al. (2015) demonstrated that the implementation of alginate coating on guava and tangerine, preserved antioxidant activity, which is consistent with the outcomes presented in this research.



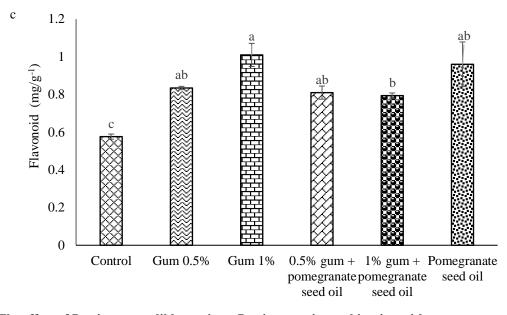


Fig. 3- The effect of Persian gum edible coatings, Persian gum in combination with pomegranate seed oil and pomegranate seed oil on a) phenol, b) antioxidant and c) flavonoid of lime fruit stored at ambient temperature The same letters have no significant difference with each other at the probability level of p≤0.05.

Flavonoid

The analysis of variance showed that the effect of treatments on the amount of lime flavonoids was significant at a 1% probability level. The 1% gum treatment had a higher flavonoid content in lime fruit (1 mg/g) compared to the control (0.57) (Fig. 3c). Flavonoids and other phenolic compounds play a crucial role in the non-enzymatic antioxidant network, protecting against the harmful effects of free radicals and reducing oxidative stress (Shamloo et al., 2015). Lime contains a considerable of flavonoids. including naringenin, diosmin, and hesperidin, primarily present in its juice. Flavonoids, which are polyphenolic compounds, are released as part of the plant's defense mechanism, and hesperidin plays a significant role in this process (Uckoo et al., 2015).

Measurement of Peroxidase and Polyphenol Oxidase Activity

The analysis of variance showed that the activity of peroxidase, a polyphenol oxidizing enzyme in lime, was significant at a 5% probability level. The highest peroxidase activity was observed in the 1% gum treatment

(85.3 units/ml), and the lowest was observed in the control treatment (60.3 units/ml) (Fig. 4a). No significant difference was observed between the other treatments. The lowest polyphenol oxidizing enzyme activity was observed in the 1% gum treatment (61.5 units/ml), while the highest was observed in the control treatment (101 units/ml) (Fig. 4b). Phenolic compounds are synthesized at an increased rate during the ripening process, but their levels decreased as the fruit approaches senescence. The contribution of phenolic compounds to fruit quality and phytochemical levels is significant (Shamloo et al., 2015), and their overall variation is influenced by genetics, temperature, and environmental conditions during post-harvest (Rasouli et al., 2019). Phenolic compounds in fruits directly correlate with their antioxidant capacity, and a decrease in phenolic content results in a decrease in antioxidant activity (Shiri et al., 2011). Edible coatings alter the fruit's atmosphere, increasing the concentration of carbon dioxide and reducing respiration and the rate of phenol oxidation reactions and polyphenol oxidase enzyme activity (Asghari and Aghdam, 2010). Polyphenol oxidase and peroxidase are crucial enzymes in plant defense mechanisms that contribute significantly to their ability to resist pathogenic attacks (Babu *et al.*, 2015). These defense mechanisms play a critical role in preserving fruit quality after harvesting (Zheng *et al.*, 2011). Peroxidase, the primary antioxidant enzyme in plants, impedes the accumulation of free radicals and works synergistically to inhibit their formation, promoting overall plant health (Kou *et al.*, 2014).

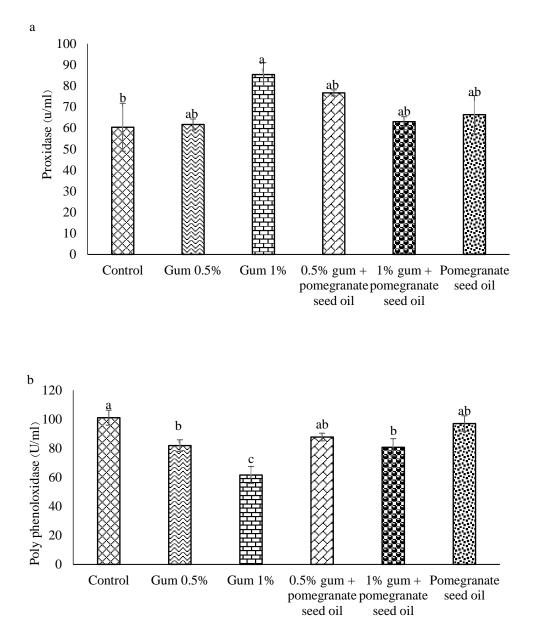
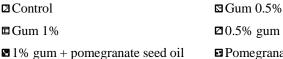


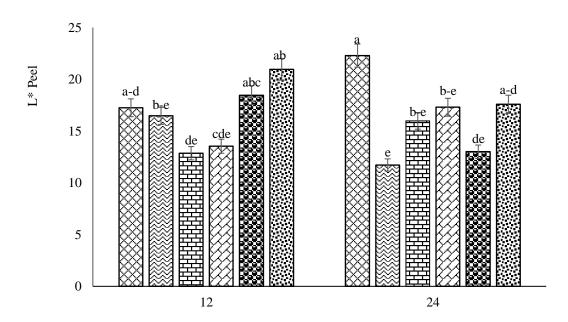
Fig. 4- The effect of Persian gum edible coatings, Persian gum in combination with pomegranate seed oil and pomegranate seed oil on a) peroxidase, and b) polyphenol oxidase of lime fruit stored at ambient temperature The same letters have no significant difference with each other at the probability level of p≤0.05.

Peel Color Index

The analysis of variance showed that the lime peel color index was significant at a 1% probability level. Immersion of lime fruit in the treatments decreased the L* index of lime peel color during the storage period (24 days). The combined treatment of 1% gum and pomegranate seed oil decreased the L* index of lime fruit compared to the control (Fig. 5a). The a^* index increased with the storage period, indicating that the fruit became yellower (more positive a* value) as it ripened. After 24 days of storage, the highest amount of a* index was positive in all treatments except for pomegranate seed oil (Fig. 5b). The treatment of 0.5% gum and the combination of 1% gum with pomegranate seed oil decreased the b* index compared to the control (Fig. 5c). The b* index (yellow color) of the fruit peel increased during the storage time due to the decrease in chlorophyll and the increase in carotenoid as the fruit ripened. This is consistent with the results of a study that used guar gum and chickpea starch coating to increase the shelf life of Valencia oranges (Saberi et al., 2018). The peel color of lime fruit is an important quality parameter that affects consumer choice, and the L*, a*, and b* indexes are used to evaluate fruit color (Nair *et al.*, 2018). The polyphenol oxidase enzyme affects the fruit color by increasing the amount of brown color (L*) in the fruit (Nunes et al., 2005). The increase in a* during storage is the result of fruit ripening and aging and the speed of the non-enzymatic process of browning in the fruit (Etemadipoor et al., 2019). Visual appearance and freshness are key factors in determining the external quality of limes (Asencio et al., 2018).



☑ 0.5% gum + pomegranate seed oil☑ Pomegranate seed oil



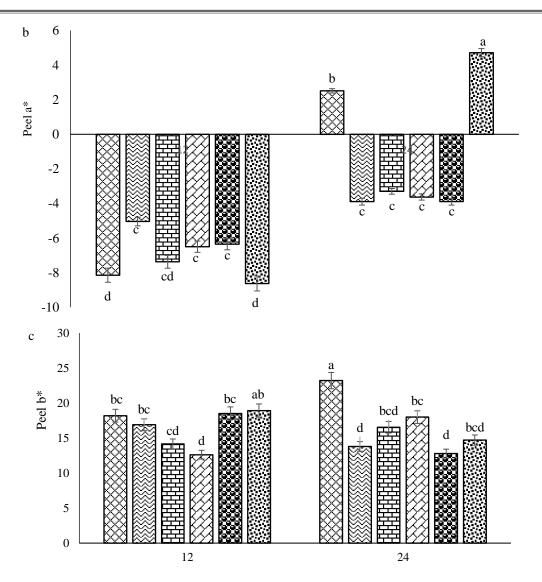


Fig. 5- The effect of Persian gum edible coatings, Persian gum in combination with pomegranate seed oil and pomegranate seed oil on a) L^{*}, b) a^{*} and c) b^{*} lime fruit stored at ambient temperature The same letters have no significant difference with each other at the probability level of p≤0.05.

Marketability

Appearance is the most crucial factor in determining the evaluation and marketability of a product. The 1% gum treatment was the most marketable among the various treatments. Although pomegranate seed oil effectively controlled fruit weight loss, it was not marketable due to the effect on browning of the fruit peel. The control fruits exhibited the lowest level of marketability. The quality of fruits, such as color uniformity, firmness, and absence of decay, is crucial in maintaining quality and facilitating export to distant markets. The impact of treatments on 24 days of lime fruit storage can be be served in Fig. 6.

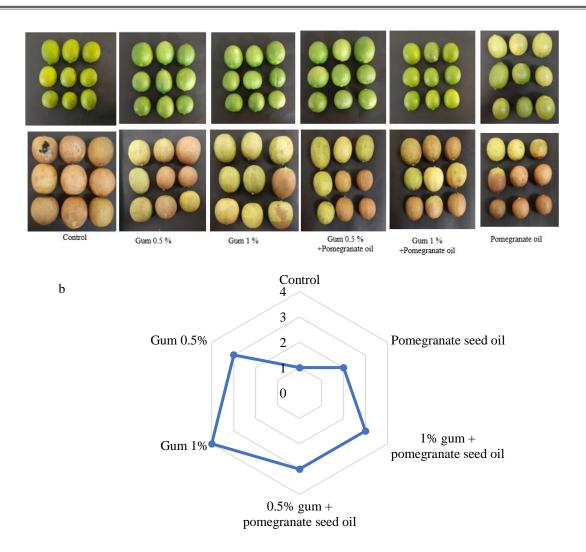


Fig. 6- a) Treated fruits after 24 days of storage b) Comparison of treatment combinations (control, 0.5% gum, 1% gum, 0.5% gum with pomegranate seed oil, 1% gum with pomegranate seed oil, pomegranate seed oil) on the marketability of Mexican lime

Conclusion

Persian gum and pomegranate seed oil coatings can retain the peel color, marketability, fruit phenol content, and soluble solids of Mexican lime at ambient temperature. These coatings are recommended as a substitute for chemical compounds to ensure storage quality. The addition of 1% gum in conjunction with pomegranate seed oil resulted in a significant increase in peroxidase and flavonoid levels compared to the control group. The 0.5% gum

treatment, which incorporated pomegranate seed oil, showed a decrease in the concentration of soluble solids and polyphenol oxidase compared to the control group. As gum-based coatings and films for consumption are still in the developmental phase, future investigations should focus on creating prototypes. It is predicted that researchers will be able to overcome fundamental obstacles and develop appropriate skills to enhance edible films and coatings for food products.

Reference

- 1. Addai, Z.R., Abdullah, A., Mutalib, S.A., & Musa, K.H. (2013). Effect of gum Arabic on quality and antioxidant properties of papaya fruit during cold storage. *International Journal of ChemTech Research*, 5(6), 2854-2862.
- Ali, A., Maqbool, M., Alderson, P.G., & Zahid, N. (2013). Effect of gum Arabic as an edible coating on antioxidant capacity of tomato (*Solanum lycopersicum* L.) fruit during storage. *Postharvest Biology and Technology*, 76, 119-124. https://doi.org/10.1016/j.postharvbio.2012.09.011
- 3. Asencio, A.D., Serrano, M., García-Martínez, S., & Pretel, M.T. (2018). Organic acids, sugars, antioxidant activity, sensorial and other fruit characteristics of nine traditional Spanish Citrus fruits. *European Food Research and Technology*, 244, 1497-1508. https://doi.org/10.1007/s00217-018-3064-x
- Asghari, M., & Aghdam, M.S. (2010). Impact of salicylic acid on post-harvest physiology of horticultural crops. *Trends in Food Science & Technology*, 21(10), 502-509. https://doi.org/10.1016/j.tifs.2010.07.009
- 5. Atrash, S., Ramezanian, A., Rahemi, M., Ghalamfarsa, R.M., & Yahia, E. (2018). Antifungal effects of savory essential oil, gum Arabic, and hot water in Mexican lime fruits. *HortScience*, 53(4), 524-530.\
- 6. http://dx.doi.org/10.21273/hortsci12736-17
- 7. Bonazzi, C., & Dumoulin, E. (2011). Quality changes in food materials as influenced by drying processes. *Modern Drying Technology*, *3*, 1-20. http://dx.doi.org/10.1002/9783527631728.ch
- 8. Bourtoom, T. (2008). Edible films and coatings: characteristics and properties. *International Food Research Journal*, *15*(3), 237-248. http://dx.doi.org/10.5937/FFR15010118
- Champa, W.A.H., & Gamage, K.G.N.M. (2020). Postharvest dip application of putrescine and salicylic acid delayed postharvest quality deterioration and extended the storage life of lime (*Citrus aurantifolia* Swingle) fruit. *International Journal of Fruit Science*, 20(sup3), S1629-S1638. https://doi.org/10.1080/15538362.2020.1822268
- 10. Chang, C.C., Yang, M.H., Wen, H.M., & Chern, J.C. (2002). Estimation of total flavonoid content in propolis by two complementary colorimetric methods. *Journal of Food and Drug Analysis*, *10*(3). http://dx.doi.org/10.38212/2224-6614.2748
- 11. Dhall, R.K. (2013). Advances in edible coatings for fresh fruits and vegetables: a review. *Critical Reviews in Food Science and Nutrition*, 53(5), 435-450. http://dx.doi.org/10.1080/10408398.2010.541568
- Dong, F., & Wang, X. (2018). Guar gum and ginseng extract coatings maintain the quality of sweet cherry. *LWT*, 89, 117-122. https://doi.org/10.1016/j.lwt.2017.10.035
- 13. Donkersley, P., Silva, F.W., Carvalho, C.M., Al-Sadi, A.M., & Elliot, S.L. (2018). Biological, environmental and socioeconomic threats to citrus lime production. *Journal of Plant Diseases and Protection*, *125*, 339-356. https://doi.org/10.1007/s41348-018-0160-x
- Etemadipoor, R., Ramezanian, A., Dastjerdi, A.M., & Shamili, M. (2019). The potential of gum Arabic enriched with cinnamon essential oil for improving the qualitative characteristics and storability of guava (*Psidium guajava* L.) fruit. *Scientia Horticulturae*, 251, 101-107. https://doi.org/10.1016/j.scienta.2019.03.021
- 15. Ezati, P., Roy, S., & Rhim, J.W. (2022). Effect of saffron on the functional property of edible films for active packaging applications. *ACS Food Science & Technology*, 2(8), 1318-1325. http://dx.doi.org/10.1021/acsfoodscitech.2c00151
- 16. FAOSTAT. (2019). FAOSTAT crops. Available at http://faostat3.fao.org/faostatgateway/go/to/download/Q/QC/E

- Galus, S., Arik Kibar, E.A., Gniewosz, M., & Kraśniewska, K. (2020). Novel materials in the preparation of edible films and coatings—A review. *Coatings*, 10(7), 674. https://doi.org/10.3390/coatings10070674
- 18. Gao, Y., Kan, C., Wan, C., Chen, C., Chen, M., & Chen, J. (2018). Quality and biochemical changes of navel orange fruits during storage as affected by cinnamaldehyde-chitosan coating. *Scientia Horticulturae*, 239, 80-86. http://dx.doi.org/10.1016/j.scienta.2018.05.012
- 19. Gupta, V., Biswas, D. and Roy, S. (2022). A comprehensive review of biodegradable polymerbased films and coatings and their food packaging applications. *Materials*, *15*(17), 5899. https://doi.org/10.3390/ma15175899
- Habibi, F., & Ramezanian, A. (2017). Vacuum infiltration of putrescine enhances bioactive compounds and maintains quality of blood orange during cold storage. *Food Chemistry*, 227, 1-8. http://dx.doi.org/10.1016/j.foodchem.2017.01.057
- 21. Hoffmann, T., Peters, D., Angioletti, B., Bertoli, S., Péres, L., Reiter, M., & De Souza, C. (2019). Potentials nanocomposites in food packaging. *Chem. Eng. Trans*, 75. http://dx.doi.org/10.22034/jchr.2022.1948882.1482
- 22. Kaewsuksaeng, S., Urano, Y., Aiamla-or, S., Shigyo, M., & Yamauchi, N. (2011). Effect of UV-B irradiation on chlorophyll-degrading enzyme activities and postharvest quality in stored lime (*Citrus latifolia* Tan.) fruit. *Postharvest Biology and Technology*, 61(2-3), 124-130. https://doi.org/10.1016/j.postharvbio.2011.02.014
- 23. Kar, M., & Mishra, D. (1976). Catalase, peroxidase, and polyphenol oxidase activities during rice leaf senescence. *Plant physiology*, 57(2), 315-319. https://doi.org/10.1104%2Fpp.57.2.315
- 24. Karimi, R., Mirzaei, F., & Rasouli, M. (2017). Phenolic acids, flavonoids, antioxidant capacity and minerals content in fruit of five grapevine cultivars. *Iranian Journal Horticultural Science Technology 18*(1), 89-102. http://journal-irshs.ir/article-1-228-en.html
- 25. Kazemi, M., Aran, M., & Zamani, S. (2011). Effect of salicylic acid treatments on quality characteristics of apple fruits during storage. *American Journal of Plant Physiology*, 6(2), 113-119. https://doi.org/10.3923/ajpp.2011.113.119
- 26. Khaliq, G., Mohamed, M.T.M., Ghazali, H.M., Ding, P., & Ali, A. (2016). Influence of gum arabic coating enriched with calcium chloride on physiological, biochemical and quality responses of mango (*Mangifera indica* L.) fruit stored under low temperature stress. *Postharvest Biology and Technology*, 111, 362-369. https://doi.org/10.1016/j.postharvbio.2015.09.029
- 27. Khorram, F., Ramezanian, A., & Hosseini, S. M. H. (2017). Effect of different edible coatings on postharvest quality of 'Kinnow'mandarin. *Journal of Food Measurement and Characterization*, 11, 1827-1833.
- 28. https://doi.org/10.1007/s11694-017-9564-8
- 29. Kou, X. H., Guo, W. L., Guo, R. Z., Li, X. Y., & Xue, Z. H. (2014). Effects of chitosan, calcium chloride, and pullulan coating treatments on antioxidant activity in pear cv. "Huang guan" during storage. *Food and Bioprocess Technology*, 7, 671-681. https://doi.org/10.1007/s11947-013-1085-9
- 30. Ma, G., Zhang, L., & Kato, M. (2023). Molecular regulation of carotenoid biosynthesis in citrus juice sacs: new advances. *Scientia Horticulturae*, 309, 111629. https://doi.org/10.1016/j.scienta.2022.111629
- 31. Maehly, A., & Chance, B. (1954). Catalases and peroxidases. *Methods Biochem Anal*, 1, 357-424.
- 32. Mahfoudhi, N., Chouaibi, M., & Hamdi, S. (2014). Effectiveness of almond gum trees exudate as a novel edible coating for improving postharvest quality of tomato (*Solanum lycopersicum* L.) fruits. *Food* Science and Technology International, 20(1), 33-43. https://doi.org/10.1177/1082013212469617

- 33. Maqbool, M., Ali, A., Alderson, P. G., Zahid, N., & Siddiqui, Y. (2011). Effect of a novel edible composite coating based on gum Arabic and chitosan on biochemical and physiological responses of banana fruits during cold storage. *Journal of Agricultural and Food Chemistry*, 59(10), 5474-5482. https://doi.org/10.1021/jf200623m
- 34. Mohammadi, M., Bahramian, S., & Rokhzadi, A. (2016). The effect of chitosan coating and essential oil of *Pistacia atlantica* subsp. kurdica on rainbow trout's fat oxidation process during storage. http://isfj.ir/article-1-1555-en.html
- 35. Motallebi, Y., Ojagh, M., Motallebi, A.A., & Safari, R. (2017). The effects of chitosan coating combined with natamycin on quality of salted kutum (*Rutilus frisii kutum*) roe during refrigerated storage. *ISFJ*, 25(4), 109-120. http://isfj.ir/article-1-1634-en.html
- 36. Murmu, S.B., & Mishra, H.N. (2017). Optimization of the Arabic gum based edible coating formulations with sodium caseinate and Tulsi extract for guava. *LWT*, 80, 271-279. https://doi.org/10.1016/j.lwt.2017.02.018
- 37. Naeem, A., Abbas, T., Ali, T.M., & Hasnain, A. (2018). Effect of guar gum coatings containing essential oils on shelf life and nutritional quality of green-unripe mangoes during low temperature storage. *International Journal of Biological Macromolecules*, 113, 403-410. http://dx.doi.org/10.1016/j.ijbiomac.2018.01.224
- 38. Nair, M.S., Saxena, A., & Kaur, C. (2018). Effect of chitosan and alginate-based coatings enriched with pomegranate peel extract to extend the postharvest quality of guava (*Psidium guajava* L.). *Food chemistry*, 240, 245-252. https://doi.org/10.1016/j.foodchem.2017.07.122
- 39. Ordonez, A.A.L., Gomez, J.D., & Vattuone, M.A. (2006). Antioxidant activities of *Sechium edule* (Jacq.) Swartz extracts. *Food Chemistry*, 97(3), 452-458. https://doi.org/10.1016/j.foodchem.2005.05.024
- Otoni, C.G., Avena-Bustillos, R.J., Azeredo, H.M., Lorevice, M.V., Moura, M.R., Mattoso, L.H., & McHugh, T.H. (2017). Recent advances on edible films based on fruits and vegetables—a review. *Comprehensive Reviews in Food Science and Food Safety*, 16(5), 1151-1169.
- 41. Pak, E.S., Ghaghelestani, S.N., & Najafi, M.A. (2020). Preparation and characterization of a new edible film based on Persian gum with glycerol plasticizer. *Journal of Food Science and Technology*, 57, 3284-3294. https://doi.org/10.1007%2Fs13197-020-04361-1
- 42. Rasouli, M., Saba, M.K., & Ramezanian, A. (2019). Inhibitory effect of salicylic acid and Aloe vera gel edible coating on microbial load and chilling injury of orange fruit. *Scientia Horticulturae*, 247, 27-34. https://doi.org/10.1016/j.scienta.2018.12.004
- 43. Razzaq, K., Khan, A.S., Malik, A.U., Shahid, M., & Ullah, S. (2014). Role of putrescine in regulating fruit softening and antioxidative enzyme systems in 'Samar Bahisht Chaunsa'mango. *Postharvest Biology and Technology*, 96, 23-32. https://doi.org/10.1016/j.postharvbio.2014.05.003
- 44. Saberi, B., Golding, J.B., Marques, J.R., Pristijono, P., Chockchaisawasdee, S., Scarlett, C.J., & Stathopoulos, C.E. (2018). Application of bio composite edible coatings based on pea starch and guar gum on quality, storability and shelf life of 'Valencia 'oranges. *Postharvest biology and technology*, 137, 9-20. https://doi.org/10.1016/j.postharvbio.2017.11.003
- 45. http://dx.doi.org/10.1080/07388551.2017.1286449
- 46. Salehi, F. (2020). Edible coating of fruits and vegetables using natural gums: A review. *International Journal of Fruit Science*, 20(sup2), S570-S589. https://doi.org/10.1080/15538362.2020.1746730
- 47. Shah, S.W.A., Jahangir, M., Qaisar, M., Khan, S.A., Mahmood, T., Saeed, M., & Liaquat, M. (2015). Storage stability of kinnow fruit (*Citrus reticulata*) as affected by CMC and guar gumbased silver nanoparticle coatings. *Molecules*, 20(12), 22645-22661. https://doi.org/10.3390/molecules201219870

- 48. Shahbazi, Y., & Shavisi, N. (2020). Application of active Kurdi gum and Farsi gum-based coatings in banana fruits. *Journal of Food Science and Technology*, 57(11), 4236-4246. https://doi.org/10.1007%2Fs13197-020-04462-x
- 49. Shahid, M.N., & Abbasi, N.A. (2011). Effect of bee wax coatings on physiological changes in fruits of sweet orange CV. "blood red". *Sarhad Journal of Agriculture*, 27(3), 385-394.
- 50. Shamloo, M.M., Sharifani, M., Daraei Garmakhany, A., & Seifi, E. (2015). Alternation of secondary metabolites and quality attributes in Valencia Orange fruit (*Citrus sinensis*) as influenced by storage period and edible covers. *Journal of Food Science and Technology*, 52(4), 1936-1947. https://doi.org/10.1007%2Fs13197-013-1207-4
- 51. Shiri, M.A., Ghasemnezhad, M., Bakhshi, D., & Dadi, M. (2011). Changes in phenolic compounds and antioxidant capacity of fresh-cut table grape (*Vitis vinifera*) cultivar'Shahaneh'as influence by fruit preparation methods and packagings. *Australian Journal of Crop Science*, 5(12), 1515-1520.
- 52. Uckoo, R. M., Jayaprakasha, G.K., & Patil, B.S. (2015). Phytochemical analysis of organic and conventionally cultivated Meyer limes (*Citrus meyeri* Tan.) during refrigerated storage. *Journal of Food Composition and Analysis*, 42, 63-70. http://dx.doi.org/10.1016/j.jfca.2015.01.009
- 53. Wang, S.Y., & Gao, H. (2013). Effect of chitosan-based edible coating on antioxidants, antioxidant enzyme system, and postharvest fruit quality of strawberries (*Fragaria x aranassa* Duch.). *LWT-Food* Science and Technology, 52(2), 71-79. https://doi.org/10.1016/j.lwt.2012.05.003
- 54. Yun, D., He, Y., Zhu, H., Hui, Y., Li, C., Chen, D., & Liu, J. (2022). Smart packaging films based on locust bean gum, polyvinyl alcohol, the crude extract of *Loropetalum chinense* var. rubrum petals and its purified fractions. *International Journal of Biological Macromolecules*, 205, 141-153. https://doi.org/10.1016/j.ijbiomac.2022.02.068



اثر پوشش خوراکی صمغ فارسی غنی شده با روغن دانه انار بر کیفیت لیموترش مکزیکن لایم (Citrus aurantifolia)

محبوبه محمدی '- سهیلا آقایی درگیری'- سمیه رستگار 🕫*

تاریخ دریافت: ۱۴۰۲/۰۲/۲۷ تاریخ بازنگری۱۴۰۲/۰۴/۰۴ تاریخ پذیرش: ۱۴۰۲/۰۴/۱۰

چکیدہ

استفاده از پوششها به عنوان راهکاری موثر برای بهبود عمر میوه و کیفیت آنها مورد توجه قرار گرفته است. در این تحقیق، افزایش عمر ماندگاری میوههای لیموترش با لیمو ترش مکزیکن لایم (مند. ترکیبات مختلف لیموترش با پوشش صمغ فارسی و روغن دانه انار بررسی شد. ترکیبات مختلف لیموترش با پوشش صمغ فارسی، ترکیب ۵/۰ درصد و ۱ درصد صمغ فارسی، ترکیب ۵/۰ درصد و ۱ درصد صمغ فارسی، ترکیب ۵/۰ درصد و ۱ درصد صمغ فارسی با روغن دانه انار به تنهایی ۵/۰ درصد) تهیه شده و پس از ۲۴ روز نگهداری در دمای محیطی (۲۰ ± ۲ درجه سانتی گراد و رطوبت نسبی ۵۰-۶-۶ درصد) با روغن دانه انار به تنهایی ۵/۰ درصد) تهیه شده و پس از ۲۴ روز نگهداری در دمای محیطی (۲۰ ± ۲ درجه سانتی گراد و رطوبت نسبی ۵۰-۶-۶ درصد) با تکرار سه بار به صورت طرح کاملاً تصادفی مورد ارزیابی قرار گرفتند. نتایج این تحقیق نشان داد که تیمارهای استفاده شده نقش مؤثری در کنترل افت وزن میوه در طول نگهداری داشتند. بنابراین، کمترین درصد افت وزن در تیمار داخ در طول نگهداری داشتند. بنابراین، کمترین درصد افت وزن در تیمار روغن دانه انار میوه (۲۰ ± ۲ درجه سانتی گراد و رطوبت نسبی ۵۰-۶-۶ درصد) محلول با تکرار سه بار به صورت طرح کاملاً تصادفی مورد ارزیابی قرار گرفتند. نتایج این تحقیق نشان داد که تیمارهای استفاده شده مؤثری در کنترل افت وزن میوه در طول نگهداری داشتند. بنابراین، کمترین درصد افت وزن در تیمار روغن دانه انار مشاهده شد. به جز تیمار روغن دانه انار، سایر تیمارها مقدار کمتری از میزان محلول جامد قابل اندازه گیری (TSS) نسبت به گروه کنترل بود. نتایج مقایسه میانگین نشان داد که میوههای پوشش داده شده با ۱ درصد صمغ فارسی (۶۹/۳۶ واحد/میلیلیتر) فعالیت پراکسیداز را به طور قابل توجهی فعالیت آنزیم پلی کنترل بود. نتایج مقایی تیمار شده میزان زردی (*b) کمتری نسبت به گروه کنترل زاک میونههای تیمار شده میزان زردی (*b) کمتری نسبت به گروه کنترل نشان دادند. به طور کلی کاری بوجهی فعالیت آنزیم پلی کرده. نتورل کردند. نمونههای تیمار شده میزان زردی (*b) کمتری نسبت به گروه کنترل نشان دادند. نمونههای تیمار مده میزان زردی (*b) کمتری نسبت به گروه کنترل نشان دادند. نمونههای تیمار مده میزان زردی (*b) کمتری نسبن داده میراه کردند. نمونههای تول می میوه ترش مکرای کره میران کرد مول نگهداری در مول نکهداری در مومه میش داده شده با صمغ فارسی ۱ درصد

واژه های کلیدی: آنتی اکسیدان، پس از برداشت، پوشش خوراکی، مکزیکن لایم

۱، ۲ و ۳- بهترتیب دانشجوی دکتری، دانش آموخته دکتری و دانشیار گروه باغبانی، دانشگاه هرمزگان، بندرعباس، ایران (*- نویسنده مسئول: Email: rastegarhort@gmail.com)

DOI: 10.22067/ifstrj.2023.82418.1257